

University Grants Commission National Eligibility Test OFFICE OF A STATE OF THE ST





National Testing Agency

Vision

The right candidates joining best institutions will give India her demographic dividend.

Mission

To improve equity and quality in education by administering research based valid, reliable, efficient, transparent, fair and international level assessments. The best subject matter experts, psychometricians and IT delivery and security professionals will ensure that the current gap in existing assessment systems are properly identified and bridged.

Core Values

NTA will create a system which will promote teaching (by teachers), learning (by students) and assessment (by parents and institutions). NTA strongly believes in quality, efficiency, effectiveness, equity and security of assessments. To practice these values, NTA will constantly engage with its stakeholders, viz. students, parents, teachers, experts and partner institutions.



TABLE OF CONTENTS

S. No.	Description				
A	Important Information, Dates at a Glance, Fee Structure & ApplicationProcedure				
Chapter – 1 Introduction					
1.1	About National Testing Agency (NTA)				
1.2	About University Grants Commission (UGC)				
1.3	University Grants Commission – National Eligibility Test (UGC-NET)				
Chapter – 2 Examination Scheme					
2	UGC – NET December 2024				
2.1	Mode of Examination				
2.2	Pattern of Examination				
2.3	Subject and Syllabus of Test				
2.4	Medium of Question Paper				
2.4	Marking Scheme	12			
Chapter – 3 Eligibi	lity and Qualification	13-17			
3	Eligibility Criteria for UGC – NET December 2024	14			
3.1	Qualifying Examination	14			
3.2	Instructions				
3.3	Exemption (Eligibility for Assistant Professor)				
3.4	Age Limit and Relaxation				
Chapter – 4 Reservations					
4	Reservations	19			
4.1	Reservation Policy of the Government of India is applicable to UGC-NET				
4.2	Provisions relating to Persons with Disability (PwD)/ Persons with Benchmark Disability (PwBD)				
Chapter - 5 Registration and Application Process					
5.1	Instructions for filling Online Application Form	24			
5.2	Steps to be followed to apply online:	24			
5.3	Procedure for Filling Application Form	25			
5.4	Check List for filling the Online Application Form	27			
5.5	Important Points to Note	27			
5.6	Provision of Government Id other than Aadhaar	28			
5.7	Admit Card for UGC - NET December 2024	29			
5.8	Conduct of Exam	30			
5.9	Computer Based Test (CBT) Guidelines	31			
Chapter - 6 Key Challenges and Result					
6.1	Display of Provisional Answer Key(s) for Challenges	33			
6.2	Display of Recorded Responses	33			
6.3	Procedure and Criteria for declaration of result	33			
Chapter 7 Unfair Means Practices and Breach of Examination Rules					



S. No.	Description			
7.1	Unfair Means Practices and Breach of Examination Rules			
7.2	Punishment for using unfair means practices			
7.3	Cancellation of result			
Chapter 8 Miscellaneous				
8.1	Query Redressal System			
8.2	NTA Weeding Out Rules			
8.3	Legal Jurisdiction			
	Annexure	41-46		
Annexure – I	Certificate regarding physical limitation in an examinee to write.	42		
Annexure – II	Letter of undertaking for using own scribe (more then 40%)	43		
Annexure – III	Certificate for persons with a disability under rpwd act, 2016 having less than 40% disability	44		
Annexure – IV	Letter of Undertaking by the person with specified disability covered under the definition of Section 2 (s) of the RPwD Act, 2016 but not covered under the definition of Section 2(r) of the said Act, i.e. persons having less than 40% disability and having difficulty in writing.	45		
Appendix				
Appendix- I	Procedure for Online Payment of Fee and Helpline for Payment related Queries	47		
Appendix- II				
Appendix- III	List of Exam Cities for Centres of UGC - NET December 2024	53		
Appendix- IV	List of Subject at Post Graduation Level and their Codes	60		
Appendix- V	List of Post-Graduation Courses and their Codes	61		
Appendix- VI	List of States/ Union Territories and their Codes	62		
Appendix- VII	Procedure for Appearing in Computer Based Test (CBT)	63		
Appendix- VIII	Procedure to be adopted for compilation of NTA scores for Multi			
Appendix- IX	Procedure to be adopted for compilation of NTA scores for multi- session Papers (Normalization procedure based on Percentile and Equi percentile method)	71		
Appendix- X	Gazette Notification for PwD Candidate	80		
Appendix- XI	Registration Form Replica	83		



IMPORTANT INFORMATION AND DATES AT A GLANCE

Dates, Fee Details and Application Procedure

Online registration and submission of Application Form (complete in all respect) through NTA Website: https://ugcnet.nta.ac.in/ Last date for successful transaction of Examination fee (through Credit Card/ Debit Card/Net Banking/UPI Payment Modes Fee Payable for UGC – NET December 2024 (Pay fee using the Payment Gateway(s) integrated to the Online Application through Net Banking Debit Card / Credit Card / UPI) General/Unreserved Gen-EWS*/ OBC-NCL** Scheduled Caste (SC) / Scheduled Tribes (ST) / Person with Disability (PwD) Third gender Applicable service/processing charges & GST over and above the Examination Fee, are to be Paid by the candidate to the concerned Bank/ Payment Gateway Integrator. For details, Appendix -I may be referred to.
Last date for successful transaction of Examination fee (through Credit Card/ Debit Card/Net Banking/UPI Payment Modes Fee Payable for UGC – NET December 2024 (Pay fee using the Payment Gateway(s) integrated to the Online Application through Net Banking Debit Card / Credit Card / UPI) General/Unreserved Rs. 1150/- Gen-EWS*/ OBC-NCL** Scheduled Caste (SC) / Scheduled Tribes (ST) / Person with Disability (PwD) Third gender Applicable service/processing charges & GST over and above the Examination Fee, are to be Paid by the candidate to the concerned Bank/ Payment Gateway Integrator. For details, Appendix -I may be referred.
(Pay fee using the Payment Gateway(s) integrated to the Online Application through Net Banking Debit Card / Credit Card / UPI) General/Unreserved Rs. 1150/- Gen-EWS*/ OBC-NCL** Scheduled Caste (SC) / Scheduled Tribes (ST) / Person with Disability (PwD) Rs. 325/- Third gender Applicable service/processing charges & GST over and above the Examination Fee, are to be Paid by the candidate to the concerned Bank/ Payment Gateway Integrator. For details, Appendix -I may be referred
Gen-EWS*/ OBC-NCL** Scheduled Caste (SC) / Scheduled Tribes (ST) / Person with Disability (PwD) Third gender Applicable service/processing charges & GST over and above the Examination Fee, are to be Paid by the candidate to the concerned Bank/ Payment Gateway Integrator. For details, Appendix -I may be referred
Scheduled Caste (SC) / Scheduled Tribes (ST) / Person with Disability (PwD) Third gender Applicable service/processing charges & GST over and above the Examination Fee, are to be Paid by the candidate to the concerned Bank/ Payment Gateway Integrator. For details, Appendix -I may be referred.
Disability (PwD) Third gender Applicable service/processing charges & GST over and above the Examination Fee, are to be Paid by the candidate to the concerned Bank/ Payment Gateway Integrator. For details, Appendix -I may be referred.
Applicable service/processing charges & GST over and above the Examination Fee, are to be Paid by the candidate to the concerned Bank/ Payment Gateway Integrator. For details, Appendix -I may be referred
<u> </u>
Correction in the Particulars of Application Form online only 12 December 2024 to 13 December 2024
Intimation of Cities of exam centres To be Intimated Later
Downloading of Admit Card by the Candidate from NTA Website To be Intimated Later
Dates of Examination 01 January 2025 to 19 January 202
Duration of Examination Examination of Examination (Section II) Constitute complete examination paper for 3 Hours duration]
Timing of Examination To be Intimated Later
Exam Centre, Date and Shift As indicated on the Admit Card
Display of Recorded Responses and Provisional AnswerKeys on the Website for inviting challenge(s) from Interested candidates. To be announced later on website
Declaration of Result on NTA website To be Intimated Later
Website(s) https://www.nta.ac.in , https://ugcnet.nta.ac.in/ *As per the OM No. 20013/01/2018-BC-II dated January 17, 2019 issued by the Ministry of Social Justice

*As per the OM No. 20013/01/2018-BC-II dated January 17, 2019 issued by the Ministry of Social Justice and Empowerment and the OM No. 12-4/2019-U1 dated 17.01.2019 as well as the Letters No 35-2/2019- dated 21.01.2019, 01.02.2019, 04.02.2019 and 15.02.2019 of MHRD Department of Higher Education regarding implementation of reservation for Economically Weaker Sections (EWSs) for admission in CentralEducational Institutions.

**OBC (Other Backward Classes)-NCL (Non-Creamy Layer) as per the central list of Other Backward Classesavailable on National Commission for Backward Classes (NCBC- Government of India website www.ncbc.nic.in).

The candidates falling in this list may mention OBC in the Category Column.

State list OBC Candidates who are not in OBC-NCL (Central List) must choose General / Unreserved.



- a. Candidate must read carefully the Instructions (including how to fill up Application Form online) given in the Information Bulletin available on the NTA Website. Candidates not complying with the Instructions shall be summarily disqualified.
- b. Candidate can apply for UGC NET December 2024 through "Online" mode only. The Application Form in any other mode will not be accepted.
- c. Instructions for filling Online Application Form:
 - Download Information Bulletin and Replica of Application Form. Read these carefully to ensure your eligibility.
 - ***** Follow the steps given below to Apply Online:
 - **Step-1:** Apply for Online Registration using own Email Id and Mobile No.
 - **Step-2:** Fill in the Online Application Form and note down the system generated Application Number. Upload scanned images of: (i) a recent photograph (file size 10Kb 200Kb) either in colour or black & white with 80% face (without mask) visible including ears against white background; (ii) candidate's signature (file size: 4kb 30kb)
 - Step-3: Pay fee using SBI/CANARA/ICICI/HDFC Bank/ Debit Card/Credit Card/UPI and keep proof of fee paid.
 - Download, save and print a copy of Confirmation Page of the Application Form (which would be downloadable only after successful remittance of fee) for future reference.
 - All the three Steps can be done together or at separate timings. The submission of Application of a candidate could be considered as successful and his/her candidature would be confirmed only on the successful transaction/receipt of the prescribed application fee from him/her.
- d. The Confirmation Page of the online Application Form will be generated only after successful payment by the Candidate.
 - In case the Confirmation Page is not generated after payment of fee, then the candidate should approach the concerned Bank/Payment Gateway (in the helpline no. and email given in **Appendix-I** of the Information Bulletin) for ensuring the successful payment or for obtaining the refund of duplicate / multiple payments.
 - However, if inspite of above action payment has not been successfully made it means that the
 transaction has not been completed and the amount not reflected in the NTA account. Such amount
 will be refunded to concerned Credit/Debit Card/UPI within a reasonable time by the concern bank.
 Therefore, such candidates have to pay the fee once again and ensure the fee status as successful.
- e. Candidates shall ensure that the information entered by them in their respective online Application Form is correct.



- f. Information provided by the candidates in their respective online Application Forms, like, name of candidate, contact/ address details, category, PwD status, educational qualification details, date of birth, choice of exam cities, etc. will be treated as final. Any request for change in such particulars after the closure of correction period will not be considered by NTA under any circumstances.
- g. NTA does not edit /modify/alter any information entered by the candidates under any circumstances. Any request for change in information after submission of Application Form will not be entertained. Therefore, candidates are advised to exercise utmost caution for filling up correct details in the Application Form.
- h. NTA disclaims any liability that may arise to a candidate(s) due to incorrect information provided by him/her in his/her online Application Form.
- i. Candidates must ensure that their email address and mobile number to be registered in their online Application Form are their own, as relevant/important information/ communication will be sent by NTA through e-mail on the registered e-mail address and / or through SMS on registered mobile number only. NTA shall not be responsible for any non-communication / miscommunication with a candidate in the email address or mobile number given by him/her other than his/her own. Candidates are advised to visit the NTA Website and check their e-mails regularly for latest updates.
- j. Candidates shall appear at their own cost at the Examination Centre on the Date, Shift and time indicated on their Admit Cards issued by the NTA in due course through its Website.

Notes:

- The final submission of Online Application Form will remain incomplete if Step-2 and step-3 are not completed. Such forms will stand rejected and no correspondence on this account will be entertained.
- ii. No request for refund of fee once remitted by the candidate will be entertained by NTA under any circumstances.
- iii. NTA is facilitating all candidates with an additional platform of UMANG and Digi Locker to download their documents like Confirmation Page, Admit Card, Score Cards, etc. Candidates are advised to visit the NTA Website and check their e-mails regularly for the latest updates.
- iv. The entire application process for UGC NET December 2024 is online, including uploading of scanned images, payment of fees, and printing of confirmation page, admit card, etc. Therefore, candidates are not required to send/submit any document(s) including confirmation page to NTA through Post/ Fax/WhatsApp/Email/by Hand.
- v. Usage of Data and Information: NTA/Government of India can use the data provided by the End Users (test taker in this case) for internal purpose(s), including training, research and development, analysis, and other permissible purpose(s). This data can be shared by the UGC/NTA with Higher



Educational Institutions (HEIs) for admission to Ph.D. programmes and with Public Sector Undertakings (PSUs) & other organizations for their recruitment processes.

Notes:

- 1. Candidate shall ensure that the information (like, his/her name, mother's name, father's name, gender, date of birth, category, PwD status, mobile number, email address, photograph and signature, choice of cities for exam centre, etc.) provided by them in their online Application Form are correct and of their own. Candidates are advised to exercise utmost care for filling up correct details in the Application Form. Any request for change in the particulars after the closure of correction period will not be considered by NTA under any circumstances. Corrections sent by the candidate through Post/ Fax/WhatsApp/Email/by Hand will not be entertained by NTA.
- 2. In case it is found at any time in future that the Candidate has used / uploaded the photograph and signature of someone else in his/ her Application Form / Admit Card or he/she has tampered his/her Admit Card / result, these acts of the candidate shall be treated as Unfair Means (UFM) Practices on his/her part and he/she shall be proceeded with the actions as contemplated under the provisions of the Unfair Means Practices mentioned in Information Bulletin.



University Grants Commission - National Eligibility

Test December 2024

CHAPTER – 1 [INTRODUCTION]



1.1 About National Testing Agency (NTA)

The Ministry of Education (MoE), Government of India (GOI) has established the National Testing Agency (NTA) as an independent, autonomous, and self-sustained premier testing organization under the Societies Registration Act (1860) for conducting efficient, transparent and international standards tests in order to assess the competency of candidates for admissions to premier higher education institutions.

The NTA has been entrusted by the University Grants Commission (UGC) with the task of conducting UGC-NET which is a test to determine the eligibility of Indian nationals for 'award of Junior Research Fellowship and appointment as Assistant Professor', 'appointment as Assistant Professor and admission to Ph.D.' and 'admission to Ph.D. only' in Indian universities and colleges.

1.2 About University Grants Commission (UGC)

The University Grant Commission (UGC) is a Statutory Body of Government of India, Ministry of Education, Department of Higher Education, constituted under the University Grants Commission Act, 1956 (3 of 1956), vested with two responsibilities: that of providing funds and that of coordination, determination and maintenance of standards in institutions of higher education. The UGC's mandate includes:

- Promoting and coordinating university education.
- Determining and maintaining standards of teaching, examination and research in universities.
- Framing regulations on minimum standards of education.
- Monitoring developments in the field of collegiate and university education; disbursing grants to the universities and colleges.
- Serving as a vital link between the Union and state governments and institutions of higher learning.
- Advising the Central and State governments on the measures necessary for improvement of university education.

1.3 University Grants Commission – National Eligibility Test (UGC – NET)

- (a) UGC-NET is a test to determine the eligibility of Indian nationals for 'award of Junior Research Fellowship and appointment as Assistant Professor', 'appointment as Assistant Professor and admission to Ph.D.' and 'admission to Ph.D. only' in Indian universities and colleges.
 - The candidates qualifying under the 'appointment as Assistant Professor and admission to Ph.D.' category will be eligible for appointment as Assistant Professor and admission to Ph.D. but not for the award of JRF.
 - The candidates qualifying under the 'admission to Ph.D. only' category will be eligible for admission to Ph.D. only but not for the award of JRF and/or appointment as Assistant Professor.
 - The eligibility will be determined in the following manner:



Qualified for	Eligible for			
Quanneu 101	JRF	Assistant Professor	Ph.D. admission	
Category-1: Award of JRF and	Yes	Yes	Yes	
appointment as Assistant Professor	1 68			
Category-2: Appointment as Assistant	No	Yes	Yes	
Professor and admission to Ph.D.	NO		1 68	
Category-3: Admission to Ph.D. only	No	No	Yes	

- ➤ The JRF-qualified candidates are admitted into the Ph.D. programme based on an interview as per the UGC (Minimum Standards and Procedures for Award of Ph.D. Degree) Regulations, 2022.
- ➤ UGC NET under category-2 and category-3 can be used as an entrance test for Ph.D. admission in place of entrance tests conducted by the different universities/HEIs for admission to Ph.D.
- For candidates qualified under the category-2 and category-3, the marks obtained in the NET will have 70% weightage and 30% weightage will be based on the performance in the interview/viva voce conducted by the University/HEI concerned. The Ph.D. admission will be based on the combined merit of NET marks and the marks obtained in the interview/viva voce.
- ➤ For admission to Ph.D., the marks obtained in the NET by the candidates in category-2 and category-3 will be valid for a period of one year from the date of declaration of the result of UGC-NET.
- The number of candidates who will be qualified for 'admission to the Ph.D. only' will be decided by the results committee.
- The result of NET will be declared in percentile along with the marks/normalized marks (in case of multiple shifts) obtained by a candidate to utilize the marks for admission to Ph.D. In case the test for a subject(s) is conducted in two or multiple shifts, the marks will be normalized by using the Equi-percentile method (as per Appendix -IX), and the result will be declared in percentile along with normalized marks.
- (b) The selection of candidates for the following Fellowships will be made through the Ministry of Social Justice and Empowerment:
 - National Fellowship for Scheduled Caste Students (NFSC)
 - National Fellowship for Other Backward Classes (NFOBC)
 - National Fellowship for Persons with Disabilities (NFPwD)
- (c) The data of UGC-NET candidates can be shared by the UGC/NTA with Higher Educational Institutions (HEIs) for admission to Ph.D. programmes and with Public Sector Undertakings (PSUs) & other organizations for their recruitment processes.



Chapter – 2

[Examination Scheme]

2. UGC - NET December 2024

The UGC - NET December 2024 will be conducted in Computer Based Test (CBT) mode as per the time schedule specified in the Information at a glance, in the Subjects given at (refer to **Appendix -III**) in selected Cities spread across the Country (refer to **Appendix -III**).

2.1 Mode of Examination

The Examination shall be conducted in Computer Based Test (CBT) mode only.

2.2 Pattern of Examination

The Test paper will consist of two sections. Both the sections will consist of objective type, multiple-choice questions. There will be no break between the papers.

Paper	Marks	Number of Questions	MCQ	Total duration
I	100	50	The questions in Paper I intend to assess the teaching/ research aptitude of the candidate. It willprimarily be designed to test reasoning ability, reading comprehension, divergent thinking and general awareness of the Candidate.	03 hours (180 minutes) without any break. All the questions are compulsory.
II	200	100	This is based on the subject selected by the candidate and will assess domain knowledge.	

2.3 Subject and Syllabus of Test

The List of Subjects and their Codes for UGC - NET December 2024 are given at Appendix -II.

Syllabus for all NET Subjects can be downloaded from the UGC website: https://www.ugcnetonline.in/syllabus-new.php.The National Testing Agency will not provide the copy of syllabus to any candidate.

2.4 Medium of Question Paper

- (i) The medium of Question Paper shall be in English & Hindi only, except language papers.
- (ii) Option for medium of Question Paper should be carefully chosen by the Candidate, while filling the Application Form online. The option once exercised cannot be changed.
- (iii)Candidates are required to answer in the medium as per option exercised in the Application Form.
- (iv)In case of any ambiguity in translation/construction of a question in the exam, its English version shall be treated as final and the decision of NTA shall be final in this regard.

2.5 Marking Scheme

- (a) To answer a question, the candidate needs to choose one option as correct option.
- (b) Each question carries 02 (two) marks.
- (c) For each correct response, candidate will get 02 (two) marks.
- (d) There is no negative marking for incorrect response.
- (e) No marks will be given for questions un-answered/un-attempted/marked for Review.
- (f) If a question is found to be incorrect/ambiguous or has multiple correct answers, only those candidates who have attempted the question and chosen one of the correct answers would be given the credit.
- (g) If a question is found to be incorrect and the Question is dropped, then two marks (+2) will be awarded to only those candidates who have attempted the question. The reason could be due to human error or technical error. Since, there is no negative marking, candidate needs to choose one of the most appropriate options as correct answer.



CHAPTER - 3

[Eligibility and Qualification]



3. Eligibility Criteria for UGC – NET December 2024

3.1 Qualifying Examination:

- (a) General/Unreserved/General-EWS candidates who have secured at least 55% marks (without rounding off) in Master's Degree or equivalent examination from universities/institutions recognized by UGC (available on the website: www.ugc.ac.in in Humanities and Social Science (including languages), Computer Science and Applications, Electronic Science etc. are eligible for this Test. List of subjects at Post Graduation level is attached as Appendix -V. The Other Backward Classes (OBC) belonging to Non-Creamy Layer/Scheduled Caste (SC)/Scheduled Tribe (ST)/Persons with Disability (PwD)/Third gender category candidates who have secured at least 50% marks (without rounding off) in Master's degree or equivalent examination are eligible for this Test.
- (b) Candidates who are pursuing their Master's degree or equivalent course or candidates who have appeared for their qualifying Master's degree (final year) examination and whose result is still awaited or candidates whose qualifying examinations have been delayed may also apply for this test. However, such candidates will be admitted provisionally and shall be considered eligible for award of JRF/eligibility for Assistant Professor only after they have passed their Master's Degree or equivalent examination with at least 55% marks (50% marks in case of OBC-NCL/SC/ST/PwD/Third gender category candidates). Such candidates must complete their Master's degree or equivalent examination within two years from the date of NET result with required percentage of marks, failing which they shall be treated as disqualified.

However, those candidates who qualify for 'Admission to Ph.D. Only' must complete their Master's degree or equivalent examination within one year from the date of NET result with required percentage of marks, failing which they shall be treated as disqualified.

- (c) Candidates belonging to the Third gender category are eligible to draw the same relaxation in fee, age and Eligibility Criteria for NET (i.e. JRF and Assistant Professor) as are available to SC/ST/PwD categories. The subject-wise qualifying cut-offs for this category would be the lowest among those for SC / ST / PwD / OBC–NCL / General-EWS categories in the corresponding subject.
- (d) The Ph.D. degree holders whose Master's level examination have been completed by 19 September 1991 (irrespective of date of declaration of result) shall be eligible for a relaxation of 5% in aggregate marks (i.e. from 55% to 50%) for appearing in NET. The list of Post – Graduation courses and their codes is given at **Appendix -V**.
- (e) Candidates are advised to appear in the subject of their Post Graduation only. The candidates whose Post Graduation subject is not covered in the list of NET subjects attached as Appendix -II, may appear in a related subject.



(f) The candidates having passed a 4-year/8-semester bachelor's degree programme should have a minimum of 75% marks in aggregate or its equivalent grade on a point scale wherever the grading system is followed. A relaxation of 5% marks or its equivalent grade may be allowed for those belonging to SC/ST/OBC (non-creamy layer)/Differently-Abled, Economically Weaker Section (EWS) and other categories of candidates as per the decision of the Commission from time to time (refer to University Grants Commission (Minimum Standards and Procedures for Award of Ph.D. Degree) Regulations, 2022 https://www.ugc.gov.in/pdfnews/0909572 Minimum-Standards-and-Procedure-for-Award-of-PhD-Degree.pdf)

The candidates qualifying in the NET, based on a four-year undergraduate degree, will be eligible for the award of the Junior Research Fellowship (JRF) and for admission to the Ph.D.

The candidates qualifying in the NET, based on a four-year undergraduate degree, will not be eligible for appointment as Assistant Professor.

- (g) The candidates who are pursuing Four Year/8 Semester Bachelor's Degree Programme and are in their last semester/year may also apply for the test. However, such candidates will be admitted provisionally and shall be considered eligible for the award of JRF/admission to Ph.D. only after fulfilling the requirements contained in the University Grants Commission (Minimum Standards and Procedures for Award of Ph.D. Degree) Regulations, 2022 within two years (if qualified for award of JRF)/within one year (if qualified for admission to Ph.D. only) from the date of declaration of the NET result, failing which they shall be treated as disqualified.
- (h) The candidates with a Four-Year Bachelor's Degree Programme are allowed to appear in a subject (the List of Subjects and their Codes for UGC - NET December 2024 are given at Appendix-III) in which they want to pursue a Ph.D. irrespective of the discipline in which they have obtained the four-year bachelor's degree.
- (i) Candidates are neither required to send any certificates/documents in support of their eligibility nor printout of their Application Form or Confirmation Page to NTA. However, the candidates, in their own interest, must ensure themselves about their eligibility for the test. In the event of any ineligibility being detected by the UGC/NTA at any stage, their candidature will be cancelled, and they shall be liable for legal action. NTA does not verify the information provided by the candidates during online registration and hence candidature will be purely provisional subject to the fulfillment of eligibility criteria.
- (j) Candidates with post-graduate diploma/certificate awarded by Indian University/ Institute or foreign degree/diploma/certificate awarded by the foreign University/ institute should in their own interest, ascertain the equivalence of their diploma/degree/ certificate with Master's degree of recognized



Indian universities from Association of Indian Universities (AIU), New Delhi (www.aiu.ac.in) and for the Law students, they have to ascertain their equivalence via Bar council of India

3.2 Instructions

- (i) The eligibility in NET will depend on the performance of the candidate in both the sections of UGC-NET in aggregate. However, the candidates qualifying exclusively for 'Assistant Professor and admission to Ph.D.' or for 'admission to Ph.D. only' will not be considered for the award of JRF. Candidates appearing in UGC-NET should thoughtfully select the various options available in the Application Form.
 - Candidates who qualify the Test for eligibility for Assistant Professor will be governed by the rules and regulations for recruitment of Assistant Professor of the concerned Universities / Colleges/ State governments, as the case may be.
- (ii) The candidates who qualify for the award of JRF are eligible to pursue research in the subject of their post-graduation or in a related subject and are also eligible for Assistant Professor. The universities, institutions, IITs and other national organizations may select the JRF awardees for full time research work in accordance with the procedure prescribed by them.
- (iii) Junior Research Fellowship: Candidates qualifying for the award of JRF will be eligible to receive fellowship of UGC under various schemes, subject to their finding placement in universities/IITs/Institutions. The validity period of the offer will be three years w.e.f. the date of issue of JRF Award Letter. However, for those candidates who have already joined Ph.D., the date of commencement of Fellowship shall be from the date of declaration of NET result or date of their joining, whichever is later.
- (iv) The National Fellowship for Scheduled Caste Students (NFSC) and National Fellowship for Other Backward Classes (NFOBC) shall be governed by the guidelines available on the official websites of the concerned Ministries.

3.3 Exemption (Eligibility for Assistant Professor)

- (i) NET/SET/SLET shall remain the minimum eligibility condition for recruitment and appointment of Assistant Professors in Universities/Colleges/ Institutions. In this regard, exemption from NET/SET/SLET will be governed by UGC regulations and amendments notified in the Gazette of India from time to time.
- (ii) The candidates who have passed the UGC/CSIR/ JRF examination prior to 1989 are also exempted from appearing in NET.
- (iii) For SET Candidates: The candidates who have cleared the States Eligibility Test (SET) accredited by UGC for Assistant Professor held prior to 01st June 2002, are exempted from appearing in NET, and are eligible to apply for Assistant Professor anywhere in India. For SET held from 1st June 2002

onwards, the qualified candidates are eligible to apply for the post of Assistant Professor only in the universities/colleges situated in the State from where they have cleared their SET.

3.4 Age Limit and Relaxation

- (i) JRF: Not more than 30 years as on 01st day of the month in which the examination is concluded i.e. 01.01.2025.
 - a) A relaxation of upto 5 years is provided to the candidates belonging to OBC-NCL (as per the Central list of OBC available on website: www.ncbc.nic.in) /SC/ST/PwD/Third gender categories and to women applicants.
 - b) Relaxation will also be provided to the candidates with research experience, limited to the period spent on research in the relevant / related subject of post-graduation degree, subject to a maximum of 5 years, on production of a certificate from appropriate authority, which should be a recognized Indian university / Institute of National Importance / foreign university which is duly approved / recognized / accredited in its own Country / Public Sector Undertaking of Government of India / State Government in India. The research should not have been carried out towards completion of graduation or post-graduation degree(s).
 - c) Three years' relaxation in age will be permissible to the candidates with L.L.M. degree. A relaxation of upto 5 years is provided to the candidates who have served in the armed forces subject to the length of service in the armed forces upto the first day of the month in which the concerned UGC-NET is, conducted, i.e., 01.01.2025. Total age relaxation on the above ground(s) shall not exceed five years under any circumstances.
- (ii) Assistant Professor: There is no upper age limit in applying for UGC-NET for Assistant Professor.
- (iii) Admission to PhD: There is no upper age limit in applying for UGC-NET for Admission to PhD.



CHAPTER – 4 [RESERVATIONS]



4. Reservations

- 4.1 Reservation Policy of the Government of India is applicable to UGC-NET According to this, in the Central Universities and Institutions which are deemed to be Universities, the reservation of seats shall be as follows:
 - i. 15% of the seats for Scheduled Caste (SC) candidates.
 - ii. 7.5% of seats Scheduled Tribe (ST) candidates.
 - iii. 27% of the seats for Other Backward Classes (OBC) Non-Creamy Layer (NCL) candidates as per the Central List*
 - iv. 10% of the seats for General-Economically Weaker Sections (General-EWS) candidates.
 - v. **05%** of the seats in the above-mentioned categories for Persons with Disabilities (PwD) with 40% or more disability.

Notes:

- 1. The benefit of reservation for admission to Central Educational Institutions (CEIs) shall be given only to those classes/castes/tribes which are in the respective CentralList published by the Government of India from time to time.
- 2. Other Backward Classes Non-Creamy Layer (OBC-NCL) are as per the Central list of Other Backward Classes available on National Commission for Backward Classes(NCBC), Government of India website www.ncbc.nic.in Thus, the candidates falling in this list may mention OBC in the Category Column. State list OBC Candidates who are not in OBC-NCL (Central List) must not choose OBC-NCL.
- 3. Economically Weaker Section (EWS) -This provision would be regulated as per theOM No. 20013/01/2018-BC-II dated January 17, 2019 issued by the Ministry of SocialJustice and Empowerment and the OM No. 12-4/2019-U1 dated 17.01.2019 as well as the Letters No 35-2/2019-T.S.I dated 21.01.2019, 01.02.2019, 04.02.2019 and 15.02.2019 of MHRD Department of Higher Education regarding implementation of reservation for Economically Weaker Section (EWS) for admission in Central Educational Institutions (CEIs).

4.2 Provisions relating to Persons with Disability (PwD)/ Persons with Benchmark Disability (PwBD):

4.2.1 The Rights of Persons with Disabilities Act, 2016:

The Gazette of India, Extraordinary Part-II Section 1, Ministry of Law And Justice (Legislative Department) New Delhi dated 28 December 2016 on "The Rights of Persons With Disabilities Act, 2016. The relevant paragraphs of the above Gazette Notification from chapter 1 for consideration are as under:

Para 2 (r) "person with benchmark disability" means a person with **not less than forty percent** of a specified disability where specified disability has not been defined in measurable terms and includes a person with disability where specified disability has been defined in measurable terms, as certified by the certifying authority;

Para 2 (s) "person with disability" means a person with long term physical, mental, intellectual or sensory impairment which, in interaction with barriers, hinders his full and effective participation in society equally with others;



Para 2 (zc) "specified disability" means the disabilities as specified in the Schedule; (Appendix -X)(https://cdnbbsr.s3waas.gov.in/s3e58aea67b01fa747687f038dfde066f6/uploads/2023/10/20231016 1053958942.pdf)

4.2.2 Office Memorandum dated 29 August 2018:

Ministry of Social Justice & Empowerment, Govt. of India, Office Memorandum No. F. No. 34-02/2015-DD-III dated 29 August 2018 for conducting written examination for persons with specified disabilities covered under the definition of Section 2(r) of the RPwD Act, 2016. The relevant paragraphs of the above Office Memorandum for consideration are as under:

Para IV. The facility of Scribe/Reader/Lab Assistant should be allowed to any person with benchmark disability as defined under section 2(r) of the RPwD Act, 2016 and has limitation in writing including that of speed if so desired by him/her.

In case of persons with benchmark disabilities in the category of blindness, locomotor disability (both arm affected-BA) and cerebral palsy, the facility of scribe/reader/lab assistant shall be given, if so desired by the person.

In case of other category of persons with benchmark disabilities, the provision of scribe/reader/lab assistant can be allowed on production of a certificate to the effect that person concerned has physical limitation to write, and scribe is essential to write examination on his behalf, from the Chief Medical Officer/Civil Surgeon/Medical Superintendent of a Government health care institution as per proforma at Annexure – I.

In case the candidate is allowed to bring his own scribe, the qualification of the scribe should be one step below the qualification of the candidate taking examination. The person opting for own scribe should submit details of the own scribe as per proforma at Annexure-II.

4.2.3 Office Memorandum dated 10 August 2022:

Ministry of Social Justice & Empowerment, Govt. of India, Office Memorandum No F. No. 29-6/2019-DD-III dated 10 August 2022 for conducting written examination for persons with specified disabilities covered under the definition of Section 2(s) of the RPwD Act, 2016 but not covered under the definition of Section 2(r) of the said Act, i.e. person having less than 40% disability and having difficulty in writing. The relevant paragraphs of the above Office Memorandum for consideration are as under:-

Para 3 (b). The facility of scribe and/or compensatory time shall be granted solely to those having difficulty in writing subject to production of a certificate to the effect that person concerned has limitation to write and that scribe is essential to write examination on his/her behalf from the competent medical authority of a Government healthcare institution as per proforma at Annexure- III.

Para 3 (c). The medical authority for the purpose of certification as mentioned above should be a multimember authority comprising the following: -



- i. Chief Medical officer/Civil Surgeon /Chief District Medical Officer, Chairperson
- ii. Orthopaedic/PMR specialist
- iii. Neurologist, if available*
- iv. Clinical Psychologist/Rehabilitation Psychologist/ Psychiatrist/Special Educator
- v. Occupational therapist, if available*
- vi. Any other expert based on the condition of the candidate as may be nominated by the Chairperson.

(* the Chief Medical Officer/Civil Surgeon/Chief District Medical Officer may make full efforts for inclusion of neurologists, occupational therapist from the nearest District or the Medical College/Institute, if the same is not available in the District)"

The candidate should fill up the details of scribe as per undertaking proforma at Annexure-IV.

4.2.4 Scribe and Compensatory Time

- 1. The candidate should have the discretion of opting for his own scribe / reader / lab assistant or request the Examination Body for the same. The examining body may also identify the scribe / reader / lab assistant to make panels at the District / Division / State level as per the requirements of the examination. In such instances the candidates should be allowed to meet the scribe two days before the examinations so that the candidates get a chance to check and verify whether the scribe is suitable or not.
- 2. The word "extra time or additional time" that is being currently used should be changed to "compensatory time" and the same should not be less than 20 minutes per hour of examination for persons who are allowed use of scribe / reader / lab assistant. All the candidates with benchmark disabilities who are eligible for availing the facility of scribe in terms of guidelines vide para IV of Para 2.2.2 above may be allowed additional time of minimum of one hour for examination of 3 hours duration whether they use the facility of scribe or not. In case the duration of the examination is less than an hour, then the duration of additional time should be allowed on pro-rata basis. Additional time should not be less than 5 minutes and should be in the multiple of 5".

Note – Both the guidelines i.e. dated 29 August 2018 (for PwBDs) and dated 10 August 2022 (for PwDs) have other important aspects such as allowing use of assistive devices, proper seating arrangement, accessibility of examination centres etc. which will be followed.

The scribe will help the Candidate in reading the questions and / or keying in the answers as per the directions of the Candidate. A scribe will NEITHER explain the questions NOR suggest any solution to the Candidate.

It is to be noted that the Scribe will be provided by the National Testing Agency (NTA), if requested by the Candidate.



If it is found at any stage that a candidate has availed the services of a scribe and/or availed the compensatory time but does not possess the extent of disability that warrants the use of a scribe and/or grant of compensatory time, the candidate will be excluded from the process of evaluation, ranking.

Note –1: The NTA shall not change the category or sub-category (PwD/PwBD status) after the submission of the Online Application Form, and in any case, no change will be entertained by NTA after the declaration of NTA Result for UGC NET December 2024. Therefore, the candidates are advised to fill in the category/sub-category column very carefully.

Note –2: The extent of "specified disability" in a person shall be assessed in accordance with the "Guidelines for the purpose of assessing the extent of specified disability in a person included under the Rights of Persons with Disabilities Act, 2016.

Note –3: Candidates must note that the benefit of reservation will be given to them subject to verification of documents. If it is discovered at any stage that a candidate has used a false/fake/incorrect document or has furnished false, incorrect or incomplete information, in order to avail the benefit of reservation, then such a candidate shall be excluded from all examination process.



Chapter 5 [REGISTRATION AND APPLICATION PROCESS]

5.1 Instructions for filling Online Application Form

Candidates have to apply for UGC - NET December 2024 "Online" ONLY by accessing the website: https://ugcnet.nta.ac.in/; https://ugcnet.ntaonline.in. The Application Form other than online mode would not be accepted in any case. Only one application is to be submitted by a candidate. More than one application i.e. multiple Application Forms submitted by a candidate will be rejected.

It is suggested that the candidate should keep the following ready before starting the filling of the Application Form:

Before beginning the process of filling the Online Application Form, read Information Bulletin carefully, keep ready required documents and follow the following instructions:

- Copy of Board/ University Certificate for Candidate's Name, Mother's Name, Father's Name and Date of Birth.
- ❖ Type of Identification Bank A/c passbook with photograph/ Passport Number/Ration Card/ Aadhaar Card Number/Voter ID Card Number/ Other Govt ID
- Qualifying Degree Certificate or last semester marks sheet
- Your Mailing Address as well as Permanent Address with Pin Code (ReferAppendix- VI for State Code)
- Four cities for Centres of your choice (Refer Appendix-III for Codes)
- Code of UGC- NET Subject (Refer Appendix-II for Code)
- Code of subject at Post Graduation level (Refer Appendix-IV for Code)
- Code of Post-Graduation Course (Refer Appendix-V for Code)
- Category Certificate, if applicable
- Economically Weaker Section (EWS) Certificate, if applicable
- Person with Disability (PwD) Certificate, if applicable
- e-mail address and Mobile Number of candidate.
- Scanned images in JPG/JPEG format only:

Information Bulletin should be downloaded and read carefully by the candidate to ensure about his/her eligibility and acquaint themselves with requirements for submission of Online Application Form. In order to avoid correction in the particulars in later stage, the candidate should exercise utmost caution while filling up correct details.

5.2 Steps to be followed to apply online:

Step-1: Apply for Online Registration using own Email Id and Mobile No.

Step-2: Fill in the Online Application Form and note down the system generated Application Number. Upload scanned images of: (i) the recent photograph (file size 10Kb – 200Kb) either in colour or black & white with 80% face (without mask) visible including ears against white background; (ii) candidate's signature (file size: 4kb - 30kb)

Step-3: Pay fee using SBI/ CANARA/ ICICI/ HDFC Bank/Debit Card/Credit Card/UPI and keep proof of fee paid.

All the 3 Steps can be done together or at separate timings. The submission of Application of a candidate could be considered as successful and his/her candidature would be confirmed only on the successful transaction/receipt of the prescribed application fee from him/her.

Note:

- (i) The final submission of Online Application Form will remain incomplete if Step 2 and Step-3 are not completed, such Application Forms will stand rejected and no correspondence on this account will be entertained.
- (ii) No request for refund of fee once remitted by the candidate will be entertained.
- (iii) The entire application process of UGC NET December 2024 is online, including uploading of scanned images, Payment of Fees and Printing of Confirmation page. Therefore, candidates are not required to send/submit any document(s) including Confirmation page to NTA through Post/Fax/By Hand/E-mail.
- (iv) Candidates are advised to keep visiting the NTA's website regularly for latest updates and to check their e-mails.
- (v) The NTA can make use of the data generated for the purpose of research and analysis.
- (vi) All the candidates who have submitted the online application and paid the Examination fee till last date will be allowed to appear in UGC NET December 2024 and their Admit Cards will be uploaded on the website as per schedule.
- (vii) NTA does not verify the information filled by the candidates in the Application Form nor verifies any certificate of category/educational qualification for deciding the eligibility of candidates.
- (viii) The certificates of educational qualification and category (if applied under reserved category) will be verified by the concerned institution. The candidates are, therefore, advised to ensure their eligibility and the category (if applying under reserved category).
- (ix) The NTA will, in no way, be responsible for any wrong/incorrect information furnished by the candidate(s) in his/her Online Application Form. The letter/emails/WhatsApp Message/Public Grievance in this regard will not be entertained by the NTA.

5.3 Procedure for Filling Application Form

Part I: Registration Page

Fill in the basic information and note down the system generated Application No.

- (i) Candidate's Name/ Mother's Name/ Father's Name as given in the Senior Secondary School Examination or equivalent Board/ University Certificate in capital letters.
- (ii) Date of Birth in DD/MM/YYYY format as recorded in Secondary School Examination or equivalent Board/University certificate.
- (iii) Mobile Number and e-mail Address Candidates must provide their own Mobile Number and e-mail address.

Note: Only registered e-mail address and Mobile Number are valid for correspondence.

Part II: Fill in the complete Application Form

(i) Other Backward Classes (OBC) - Non-Creamy Layer as per the Central List of Other Backward



Classes available on National Commission for Backward Classes (NCBC), Government of India website (www.ncbc.nic.in). Thus, the candidates falling in this list may mention OBC in the Category Column. State list OBC Candidates who are not in OBC-NCL (Central List) must choose General.

- (ii) Economically Weaker Section (EWS) As per the OM No. 20013/01/2019-BC-II dated January 17, 2019 issued by the Ministry of Social Justice and Empowerment and the OM No. 12-4/2019-U1 dated 17.01.2019 as well as the Letters No 35-2/2019-T.S.I dated 21.01.2019, 01.02.2019, 04.02.2019 and 15.02.2019 of MHRD Department of Higher Education (which is now known as Ministry of Education) regarding implementation of reservation for Economically Weaker Section (EWS) for admission in Central Educational Institutions.
- (iii)Provide a complete postal address with PIN Code (Correspondence Address as well as Permanent Address) for further correspondence. PIN code of Correspondence Address should be given in the space provided for this purpose.

Note: The NTA shall not be responsible for incorrect Correspondence address given by the Applicant on the Application Form.

Choice of Cities for Examination Centres:

The City of Examination Centres where the test shall be conducted are given at Appendix-III. It is mandatory for candidates to select four cities of their choice while filling the Online Application Form of UGC - NET December 2024. Effort will be made to allot Centre of Examination to the candidates in order of the city choice opted by them in their Application Form. However, due to administrative reasons, a different city may also be allotted.

Part III: Uploading of Scanned Images

I. Candidate's Photograph to be uploaded.

- Photograph should not be done with a cap or goggles. The photograph should cover 80% of the face (without mask) visible including ears against white background.
- Spectacles are allowed if being used regularly.
- Polaroid and Computer-generated photos are not acceptable.
- Applications not complying with these instructions or with unclear photographs are liable to be rejected.
- Candidates may please note that if it is found that photograph uploaded is fabricated i.e. de-shaped or seems to be hand-made or computer made, the form of the candidate will be rejected and the same would be considered as using unfair means and the candidate would be dealt with accordingly.



Application without photograph shall be rejected. The photograph need not be attested. Candidates are advised to take 6 to 8 passport size-colored photographs with a white background. **Note:** Passport size photograph is to be used for uploading on Online Application Form and also for pasting on Attendance Sheet at the Examination centre. The candidate should scan his/her passport size photograph for uploading. File size must be between (10 kb to 200 kb).

II. Candidate's Signature to be uploaded

- The candidates are required to upload the full signature in running handwriting in the appropriate box given in the Online Application Form. Writing full name in the Box in Capital letters would not be accepted as signature and the Application Form would be rejected. Further, unsigned Online Application Forms will also be rejected.
- The candidate should put his full signature on white paper with Blue/Black Ink pen and scan for uploading. File size must be between (04 kb to 30 kb).

Note: Candidate must ensure that the uploaded images are clear and proper.

5.4 Check List for filling the Online Application Form

The candidates are advised to ensure the following points before filling the Online Application Forms:

- Whether they fulfill the eligibility conditions for the Test as prescribed under the heading 'Conditions of Eligibility'.
- That they have filled their gender and category viz General/OBC (Non-Creamy Layer)/SC/ II. ST/Gen-EWS/ Male/Female/Third gender, in the relevant column correctly.
- III. That they have filled their Subject and City of Examination in the relevant column correctly.
- IV. That the Person with Disability (PwD) candidate has filled the relevant column in the Online Application Form. Only PwD candidates have to fill this column, and the others have to leave it blank.
- Whether they have kept a Printout of Application Form (confirmation page) for their own record for future references.

5.5 Important Points to Note

- The Candidates should fill their complete postal address with PIN Code for further correspondence.
- The Candidate must ensure that e-mail address and Mobile Number provided in the Online Application Form are their own (which cannot be changed later) as communication may be sent by NTA through e-mail or SMS.
- iii. The Candidate should not give the postal address, Mobile Number or e-mail ID of Coaching Centre in the Online Application Form.



- In order to appear in UGC NET December 2024, the candidates are required to apply 'online'. iv. The Application Form other than online mode shall not be accepted. No change will be accepted through offline mode i.e. through fax/application including e-mail etc.
- Online submission of application may be done by accessing the NTA official website: ugcnet.nta.nic.in.
- Online Application Form cannot be withdrawn once it is submitted successfully. vi.
- vii. Application Form of candidates who do not fulfil the eligibility criteria shall be rejected.
- viii. A candidate is allowed to submit only one Application Form. If a candidate submits more than one Application Form, the candidature is likely to be cancelled.
- Request for change in any particular in the Application Form shall not be entertained after ix. closing of the correction window.
- The City of Examination Centres where the test shall be conducted are given in the Information Χ. Bulletin. The Cities indicated for the entrance Examination should be carefully chosen by the candidate, as no change will be allowed once application is submitted.
- Selection of a candidate in the test is provisional, subject to being found otherwise eligible for xi. admission.
- In case a candidate is found providing incorrect information or the identity is proved to be false xii. at any time in the future, the candidate shall face penal action as per the law.
- The Candidates are not required to send/ submit the confirmation page of Online Application xiii. Form to the NTA. However, he/she is advised to retain the following documents with them as reference for future correspondence:
 - At least four printouts of the Confirmation Page of Online Application Form.
 - Proof of fee paid.
 - ❖ Photographs (same as uploaded on the Online Application Form) 6 to 8 passport size photographs need to be kept aside.
 - The name on the photo identification must match with the name as shown on the Admit Card. If the name has been changed due to events such as marriage, candidate must show the relevant document at the time of exam (Marriage Certificate / Divorce / Decree / Legal Name Change Document).

5.6 Provision of Government Id other than Aadhaar

The Aadhaar number is only one of the types of identification and is not mandatory. Candidates may also enter Passport number, PAN Card, Driving Licence, Bank Account number or any other valid Government identity number.

5.7 Admit Card for UGC - NET December 2024

- 1) The Admit Card would be issued provisionally to the candidates of UGC NET December 2024, subject to fulfilment of eligibility criteria.
- 2) The candidate has to download the Admit Card from the NTA website and appear for the Examination at the given Centre on date, shift, time and discipline as indicated in his/her Admit Card.
- 3) No candidate will be allowed to appear at the examination centre, on Date and Timings other than that allotted to them in their Admit card.
- 4) In case a candidate is unable to download Admit Card from the website, he/she may approach the Help Line of NTA between 09:30 am to 5:30 pm or write to NTA at: https://ugcnet.nta.ac.in/; https://ugcnet.ntaonline.in.
- 5) The candidates are advised to read the Instructions Given in the Admit Card carefully in advance of the exam day and follow them during the conduct of the examination.
- 6) In case of any discrepancy in the particulars of the candidate or his/her photograph and signatures shown in the Admit Card and Confirmation Page, the candidate may immediately approach the Help Line between 09:30 am to 5:30 pm. In such cases, candidates would appear in the Examination with the already downloaded Admit Card. However, NTA will take necessary action to make correction in the record later. (if required)

Note:

- a. Candidate may please note that Admit Cards will not be sent by post.
- b. In no case, the duplicate Admit Card for UGC NET December 2024 would be issued at the Examination Centre(s).
- c. Candidate must not mutilate the Admit Card or change any entry made therein.
- d. Candidates are advised to preserve their Admit Cards in good condition for future reference.
- e. No Admit Card shall be issued to the candidates whose Applications are found to be incomplete for any reasons (including indistinct/ doubtful photographs/unsigned Applications) or who do not fulfil the eligibility criteria for the examination.
- f. Issue of Admit Cards, however, shall not necessarily mean acceptance of eligibility which shall be further scrutinized at subsequent stages of admission process.

5.8 Conduct of Exam

Candidates are advised to go through the instructions given on the Admit card carefully before going for the Examination.

5.8.1 Documents to be brought to the Examination Centre

Candidates must bring the following documents to the Test Centre-

- Printed copy of Admit Card downloaded from NTA website.
- ➤ One passport size photograph (same as uploaded on the Online Application Form) for pasting on the specific space in the Attendance Sheet at Centre during the Examination. Any one of the authorized photo IDs (must be original, valid and non- expired) —Aadhar Card/ PAN card/ Driving License/Passport(With photograph)). The name on the photo identification must match the name as shown on the Admit Card.

If the name has been changed due to events such as marriage, candidate must show the relevant document at the time of exam (Marriage Certificate/ Divorce/ Decree/ Legal Name Change Document).

PwD certificate issued by the Competent Authority, if claiming the relaxation under PwD category.

5.8.2 Reporting Time and other Important Instructions

- The candidates shall report at the Examination Centre two hours before the commencement of the examination so as to complete the frisking and registration formalities well before time. Registration desk will be closed 30 minutes prior to the examination.
- Candidates shall not be permitted to enter in the Examination Centre other than the stipulated time mentioned in the admit card.
- Candidates are also advised to report at the Examination Hall/Room in the Examination as per stipulated time mentioned in the admit card.
- The candidates are advised to read the instructions on the Admit Card carefully and follow them during the conduct of the examination.
- Candidates should take their seat immediately after opening of the Examination Hall. If the candidates do not report in time due to any reason i.e. traffic jam, train/bus delay etc, they are likely to miss some of the general instructions to be announced in the Examination Rooms/Halls. The NTA shall not be responsible for any delay.
- The candidate must show, on demand, the Admit Card downloaded/printed from the NTA website for admission in the examination room/hall. The Test Centre Staff on duty is authorized to verify the identity of candidates and may take steps to verify and confirm the identify credentials. Candidates are requested to extend their full cooperation. A candidate who does not possess the valid Admit Card shall not be permitted for the examination under any circumstances by the Centre



Superintendent.

- A seat indicating Roll Number will be allotted to each candidate. Candidates should find and sit on their allocated seat only. In case of a candidate who changes room/hall or the seat on his/her own other than the one allotted, candidature shall be cancelled, and no plea would be accepted for it.
- The candidate should ensure that the question paper available on the computer is as per his/her opted subject indicated in the Admit Card. In case, the subject of question paper is other than his/her opted subject, the same may be brought to the notice of the Invigilator concerned.
- Candidate may approach the Centre Superintendent/Invigilator in the room for any technical assistance, first aid emergency or any other information during the course of examination.
- For any queries or issues regarding Computer Based Test, the candidates may contact on Helpline Numbers (011-40759000) available on UGC NET website.
- For those who are unable to appear on the scheduled date of test for any reason, re-test shall not be held by the NTA under any circumstances.

5.9 Computer Based Test (CBT) Guidelines

The CBT Guidelines are provided in Appendix-VII. Please read them carefully and practice the same with Mock Test through: https://www.nta.ac.in/Quiz.



Chapter 6 [KEY CHALLENGES AND RESULT]

6.1 Display of Provisional Answer Key(s) for Challenges

- > NTA will display Provisional Answer Key(s) & Question Paper attempted by the candidates on the NTA's website https://ugcnet.nta.ac.in/; https://ugcnet.ntaonline.in. Exact date shall be displayed on the NTA's website for the same after the conclusion of the examination. The Provisional Answer Key(s) are likely to be displayed for two to three days.
- The Candidates will be required to pay online an amount of Rs. 200/- (Rupees Two Hundred Only) per answer key challenged, as processing fee which is Non-Refundable.
- > Only paid challenges made during the stipulated time through the key challenge link will be considered. Challenges without justification/evidence/after stipulated time period and those filed on any other medium other than the prescribed link will not be considered.
- > The NTA decision on the challenges shall be final and no further communication will be entertained. NTA will not inform the Candidates individually about the outcome of the challenges.
- The subject experts will examine all the challenges received and then a final answer key will be displayed/declared.
- The result will be compiled based on the final answer key declared. No grievance with regard to answer key(s) after the declaration of result/NTA Score of UGC - NET December 2024 will be entertained.

6.2 Display of Recorded Responses

The NTA will display the Question Paper and attempted recorded responses by the candidates on the NTA website ugcnet.nta.nic.in prior to declaration of result. The Question paper attempted and recorded responses are likely to be displayed for two to three days. Candidates are advised to download the response sheet for the future. No copy of the response sheet will be provided by NTA after the declaration of results under the RTI Act.

6.3 Procedure and Criteria for declaration of result

1) The following steps will be followed for the preparation of Result

Step I: The number of candidates to be qualified for eligibility for Assistant Professor shall be equal to 6% of the candidates appeared in NET (in both the papers) on the basis of their Master's Degree or equivalent examination.

Step II: The total slots shall be allocated to different categories as per the reservation policy of Government of India.

Step III: In order to be considered, the candidate must have appeared in both the papers and secured at least 40% aggregate marks in both the papers taken together for General (Unreserved) / General-EWS category candidates and at least 35% aggregate marks in both the papers taken together for all candidates belonging to the reserved categories (viz., SC, ST, OBC (belonging to Non- Creamy Layer), PwD and Third gender).

Step IV: The number of candidates to be declared qualified in any subject for a particular category is derived as per the methodology illustrated below:

Example:

Number of candidates to be declared qualified for Eligibility for Assistant Professor in the subject 'Economics' for the Scheduled Caste (SC) category

Number of candidates* belonging to SC category who secure at least 35% aggregate marks in both the papers taken together in 'Economics' (x) Total slots derived for SC category as per Step II (÷) Total number of candidates* belonging to SC category over all subjects who secure at least 35% aggregate marks in both the papers taken together.

The aggregate percentage of the two papers corresponding to the number of slots arrived at, shall determine the qualifying cut-off for Eligibility for Assistant Professor 'in 'Economics' for the SC category. Similar yardstick shall be employed for deriving the subject-wise qualifying cut-offs for all categories.

Step V: The total number of slots available for awarding JRF is allocated among different categories as per the reservation policy of Government of India.

It may be noted that, notwithstanding the above, the qualifying criteria as decided by UGC is final and binding. Result of the examination shall be hosted on NTA website; https://ugcnet.ntaonline.in; https://ugcnet.nta.ac.in/. The candidates will not be individually intimated about their result.

*Appearing on the basis of their master's degree or equivalent examination.

2) Normalization procedure, as mentioned in Appendix – VIII and Appendix- IX

- a) For multiple shifts papers, raw marks obtained by the candidates in different shifts will be converted to NTA Scores (Percentile)
- b) The detailed procedure of NTA Score to be adopted is available at **Appendix-VIII** in Information Bulletin.
- c) In case the test of a subject is conducted in multi-shifts, NTA Score will be calculated corresponding to the raw marks obtained by a candidate, as per Appendix-VIII. The calculated NTA Score for the Raw Marks for all the shifts will be merged for further processing for deciding the allocation.
 - In case where it is necessary, the normalized score shall be calculated based on equi percentile method (**Appendix- IX**)
- d) In the events of the percentiles for the multi-shifts being dissimilar / unequal, the lowest will be the eligibility cut-off for that category for all candidates (i.e. all shifts).



For Example: In the Examination held in two shifts, if the 40% marks correspond to a Percentile score of 78 in Shift 1 and 79 in Shift 2, then all those equal to or above 78 percentiles (Percentile score of 100 to 78) in both shifts will become eligible in General Category. Similar method will be adopted for the other categories to determine eligibility cut-offs. In case the Examination is held in greater number of shifts the same principle shall apply.

3) Re-Evaluation/Re-Checking of result

There shall be no re-evaluation/re-checking of the result. No correspondence in this regard shall be entertained.



Chapter 7

[UNFAIR MEANS PRACTICES AND BREACH OF EXAMINATION RULES]



7.1 Unfair Means Practices and Breach of Examination Rules

Definition

- Unfair Means Practice is an activity that allows a candidate to gain an unfair advantage over other candidates. It includes, but is not limited to:
 - a) Being in possession of any item or article which has been prohibited or can be used for Unfair Practices including any stationery item, communication device, accessories, eatable items, ornaments or any other material or information relevant or not relevant to the Examination in the paper concerned.
 - b) Using someone to write Examination (impersonation) or preparing material for copying;
 - c) Breaching Examination rules or any direction issued by NTA in connection with UGC NET Examination.
 - d) Assisting other candidates to engage in malpractices, giving or receiving assistance directly or indirectly of any kind or attempting to do so.
 - e) Writing questions or answers on any material given by the Centre Superintendent for writing answers.
 - f) Contacting or communicating or trying to do so with any person, other than the Examination Staff, during the Examination time in the Examination Centre.
 - g) Threatening any of the officials connected with the conduct of the Examination or threatening any of the candidates.
 - h) Using or attempting to use any other undesirable method or means in connection with the examination.
 - i) Manipulation and fabrication of online documents viz. Admit Card, Self-Declaration, etc.
 - j) Forceful entry in /exit from Examination Centre/Hall.
 - k) Use or attempted use of any electronic device after entering the Examination Centre.
 - 1) Affixing/uploading of wrong/morphed photographs/signatures on the Application Form/Admit Card/Proforma.
 - m) Creating obstacles in smooth and fair conduct of examination.
 - n) Any other malpractices declared as Unfair Means by the NTA.
 - o) An offence punishable under the Public Examinations (Prevention of Unfair Means) Act, 2024

Disclaimer- The decision of NTA shall be final and binding for declaration of any person / candidate found guilty of forging or any such offence as shall be classified as Unfair Means Case (UMC).

7.2 Punishment for using unfair means practices

➤ If a candidate indulges in any of the above or similar practices during the course of, before, or after the examination, he/she shall be deemed to have used unfair practices and thus shall be booked under the UNFAIR MEANS (UFM) case. The candidate would be debarred for 3 years in the future and shall also be liable for criminal action and /or any other action as deemed fit.



7.3 Cancellation of result

➤ The result of UGC – NET December 2024 of the candidate(s) who indulge in Unfair means Practices will be cancelled and will not be declared. Similarly, the result of those candidates who appear from the Centre other than the one allotted to them or allow another candidate/person to write the exam on his behalf will be cancelled. No plea will be entertained in this regard.



Chapter 8 [Miscellaneous]

8.1 Query Redressal System

The Registered Candidate(s) are advised to mailing their queries on the official email id of UGC – NET December 2024. i.e. ugcnet@nta.ac.in. or by calling in helpline number -011-40759000.

a. Correspondence with NTA

- All the correspondence should be addressed by e-mail to NTA on ugcnet@nta.ac.in. The email query shall be addressed only if it is not anonymous and contains the name, Registration/Application No, postal address and contact number of the sender. An email containing vague or general queries and other queries as contained in the Information Bulletin shall not be entertained. Queries shall not be entertained by people claiming to be representatives, associates or officiates of the applicant candidate. The following information shall not be revealed by phone or email:
 - i. Internal documentation/status.
 - ii. Internal decision-making process of NTA. Any claim/counter claim thereof.
 - iii. Dates & venue of internal meetings or name of the staff/officers dealing with it.
 - iv. Any information which in the opinion of NTA cannot be revealed.

8.2 NTA Weeding Out Rules

The record of UGC - NET December 2024 will be preserved for 90 days from the date of declaration of result.

8.3 Legal Jurisdiction

- All disputes pertaining to the conduct of UGC NET December 2024. Examinations including Results shall fall within the jurisdiction of Delhi/New Delhi only. Further, any legal question arising out of the Examination shall be entertained only when raised within 30 days from the declaration of result.
- The Director (Administration) of the NTA shall be the official by whose designation the NTA may sue or be sued.



Annexure



Annexure – I

(Ministry of Social Justice & Empowerment, Govt. of India Office memorandum No F. No. 34-02/ 2015- DD-III dated 29 August 2018)

Certificate regarding physical limitation in an examinee to write.

	(Name of the candidate with disability), a
person with	_ (nature and percentage of disability as mentioned in the certificate of
disability), S/ o/ D/ o	a resident of(Village/
District/ State) and to state that he/ she has physical	limitation which hampers his/her writing capabilities owing to his/her
disability.	
	Signature
	Chief Medical Officer/ Civil Surgeon/ Medical Superintendent of a
	Government health care institution
	Name & Designation.
	· ·
	Name of Government Hospital/Health Care Centre with Seal
Place:	
Date:	
Note: - Certificate should be given by a specialist of t	the relevant stream/ disability
(eg. Visual impairment — Ophthalmologist, Locomo	·

Annexure – II

LETTER OF UNDERTAKING FOR USING OWN SCRIBE

(More Then 40%)

		*.4	ŕ				•
I							
appearing for the							
at							
	(name	01 (me	State).	WIY	quamication	18
I do hereby state that			_ (name	of the se	cribe) wi	ll provide the service	e of
scribe/reader/lab assistant for the ur	ndersigned for t	aking the a	foresai	d examii	nation.		
I do hereby undertake that his qualif	ication is					In case, subsequen	ıtly,
it is found that his qualification is n	ot as declared l	by the unde	ersigne	d and is	beyond r	ny qualification, I sl	hall
forfeit my right to the admission and	d claims relatin	g thereto.					
			(S	ignature	of the ca	indidate with disabil	ity)
Place:							
Date:							
Dutc.						Photograph of Scrib	be
						3	
					l		
					(Self-	-Attested Photogra	ph)
Name of Scribe	ID	of the Scr	ibe			ID Number	



Annexure – III

CERTIFICATE FOR PERSONS WITH A DISABILITY UNDER RPWD ACT, 2016 HAVING LESS THAN 40% DISABILITY

with	Ty that, we have examined, a resident of (Nature of Disalwriting capability owing to ination.	(Vill/PO/PS/Ibility/Condition),	District/State), aged and to state that he/she	yrs, a person has limitation which			
	The above candidate uses aids and assistive device such as prosthetics & orthotics, hearing aid (name to be specified) which is /are essential for the candidate to appear at the examination with the assistance of scribe.						
agencies as well	s issued only for the purpos as academic institutions and s may be certified by the me	d is valid up to	(it is valid for m				
(Signature & Name)	(Signature & Name)	(Signature & Name)	(Signature & Name)	(Signature & Name)			
Orthopaedic / PMR specialist	Clinical Psychologiste/ Rehabilitation Psychologiste / Psychiatrise / Special Educator	Neurologist (If available)	Occupational therapist (If available)	Other Expert, as nominated by the Chairperson (If any)			
(Signature & Na	<u> </u>						
Chief Medical O Place: Date:	Officer/Civil Surgeon/Chief		OfficerChairperson				



Annexure - IV

(Ministry of Social Justice & Empowerment, Govt. of India F. No. 29-6/2019-DD-III dated 10 August 2022)

Letter of Undertaking by the person with specified disability covered under the definition of Section 2 (s) of the RPwD Act, 2016 but not covered under the definition of Section 2(r) of the said Act, i.e. persons having less than 40% disability and having difficulty in writing.

less than 40% disabilit	y and having difficulty in	writing.			
Ι	, a candidate with		(nature o	f disability/co	ondition) appearing
for the	(name	of the	examinati	on) bearing	ng Roll No.
	at		(name	of the centre	e) in the District
	_,		(name of	the State).	My educational
qualification is					
·				will provide th	ie service of scribe
for the undersigned for	taking the aforementioned of	examination.			
I do horoby undortales t	hat his qualification is		Ţ	In agga, gubag	equantly it is found
<u>-</u>	_				
•	not as declared by the unde	· ·	•	qualification	i. I shall forfeit my
right to the post or certif	ficate/diploma/degree and c	claims relatin	g thereto.		
				(Signatur	re of the candidate)
				11 10 1	
	(counter s	signature by	the parent/gua	ardian, if the c	candidate is minor)
N					
Place:					
Date:					



Appendix

Appendix – I

Procedure for Online Payment of Fee and Helpline for Payment related Queries

1. Processing Charges and Goods and Service Taxes (GST) and Procedure for Payment of Fee Mode of Payment of Fee/ Service Provider and Service/Processing charges & GST

S. No	Mode of Payment	HD	FC BANK		STATE B IND		CANARA	BANK]	ICICI BANK	
1	Net Banking	HDFC Other Banks	NIL Char	rge	SBI	Rs 5.00+GST	Other Banks (Including Canara Bank)	Rs.13 + GST	ICICI	NIL CI	narge
		Danks	NIL Char	rge	Other Banks		HDFC, ICICI, SBI, AXIS	Rs.17 + GST	Other Banks	4.00 +	GST
2	Debit Cards	HDFC or Other Banks	Transactio n up to Rs 2000/-	0%	Debit Cards	Nil	Visa/ Master	Transactio n up to Rs.2000/- 0.40% + GST Transactio n above Rs.2000/- 0.85% + GST	ICICI or	Transactio n upto Rs 2000/-	0%
			Transactio n above Rs 2000/-	0%			Rupay	NIL Charge	Other Banks	Transactio n above Rs 2000/-	0.5 % + GST
		Domestic	Nil Char	ge	Domestic	0.80% + GST			Domestic	0.40% of Tr valu	
3	Credit Cards	Internati onal	Nil Char	ge	Internatio nal	3.50% of Fee+ GST (Minimu m Rs 11/-)	Domestic	1.10% + GST	Internati onal	2.35%of Tr valu	
4	Unified Payment Interface (UPI)	N	il Charge		NIL C	harge	NIL C	harge	ICICI or other banks	Transactio n upto Rs 2000/- Transactio n above Rs 2000/-	0% + GST

Prescribed Examination Fee (please see the Information at a Glance) can be paid through any Bank/Payment Gateway in any Payment Mode [service/processing charges per transaction & GST applicable @ 18 % are to be paid by the candidate, except for payment made through debit card (Visa/Master):

2. Helplines:

(a) If Paying through State Bank of India (SBI):

Level	Name	Email ID	Contact Number
1	Helpdesk3	sbi.05222@sbi.co.in	08026599990
2	Customer Care	agmcustomer.lhodel@sbi.co.in	1800112211
4	Through SMS	UNHAPPY (add text)	8008202020

Excellence In Assessment

(b) If Paying through Canara Bank:

Level	Name	Email ID
1	HelpDesk	pgsupport@billdesk.com; dssrosdel@canarabank.com;
		tmcodel@canarabank.com; cb0268@canarabank.com;
2		pgsupport@billdesk.com dssrosdel@canarabank.com;
	Services	tmcodel@canarabank.com; cb0268@canarabank.com
3	Customer Care	pgsupport@billdesk.com dssrosdel@canarabank.com;
		tmcodel@canarabank.com; cb0268@canarabank.com
4	ThroughSMS	

(c) If Paying through HDFC Bank:

Level	Name	Email ID	Contact Number
1	Ecom Support	Ecomsupport.delhi@hdfcbank.com	
2.	Pradeep Yadav	Pradeep.yadav10@hdfcbank.com	9625655301
3	Vikram Singh	Vikram.singh4@hdfcbank.com	9799810080

(d) If Paying through ICICI Bank:

Level	Name	Email ID	Contact Number
1	Customer Support Helpline	pgsupport.ind@worldline.com	1800222884
	Number (09:00 AM to 06:00		(Pls select option 3)
	PM)		

(e) NTA Helpdesk Contact details (incase the payment related issues are not resolved through the above-mentioned Helplines of the concerned Bank/Payment Gateway Integrator)

Email: ugcnet@nta.ac.in. Phone No.: 011-40759000

3. Procedure to raise payment related Grievance:

After (successful completion of all the Steps, Confirmation Page of the Application Form, should be downloaded and a printout of the same may be retained for future reference. The Confirmation Page of the online Application Form could be generated **only after successful payment by the Candidate.**

In case the Confirmation Page is not generated after payment of prescribed Fee, then the candidate should approach the concerned Bank/Payment Gateway integrator (in the helpline number and email given in APPENDIX- I of the Information Bulletin), for ensuring the successful payment. Inspite of above, if successful transaction is not reflected on the Portal, the candidate may contact NTA Helpline. If the payment issue is still not resolved, the candidate may pay second time.

However, any duplicate payment received from the candidate by NTA in course of said transactions will be refunded through the same payment mode through which the duplicate payment is received, after fee reconciliation by NTA.



- 4. Information to be provided by the Candidate while raising any payment related query/grievance through QRS/email/Helplines:
 - a. Name of the Bank and /or payment Gateway.
 - b. Date and time of the transaction
 - c. Transaction Number
 - d. Bank Reference Number
 - e. Proof of transaction
 - f. Screenshot from the payment portal (in case of payment failure)

Appendix – II

List of UGC- NET Subjects and their Codes

Note: Syllabi for all NET Subjects can be downloaded from the UGC website: https://www.ugcnetonline.in/syllabus-new.php National Testing Agency will not send the syllabus to individual candidates.

S. No.	Subject	Subject Code
1	Adult Education/ Continuing Education/ Andragogy/ Non-Formal Education.	46
2	Anthropology	07
3	Arab Culture and Islamic Studies	49
4	Arabic	29
5	Archaeology	67
6	Assamese	36
7	Bengali	19
8	Bodo	94
9	Buddhist, Jaina, Gandhian and Peace Studies	60
10	Chinese	32
11	Commerce	08
12	Comparative Literature	72
13	Comparative Study of Religions	62
14	Computer Science and Applications	87
15	Criminology	68
16	Defence and Strategic Studies	11
17	Dogri	33
18	Economics / Rural Economics /Co-operation / Demography / Development Planning/Development Studies / Econometrics/ Applied Economics / Development Economics / Business Economics	01
19	Education	09
20	Electronic Science	88
21	English	30
22	Environmental Sciences	89
23	Folk Literature	71
24	Forensic Science	82
25	French (French Version)	39
26	Geography	80
27	German	44
28	Gujarati	37
29	Hindi	20
30	Hindu Studies	102
31	History	06



S. No.	Subject	Subject
5.110.	Subject	Code
32	Home Science	12
33	Human Rights and Duties	92
34	Indian Culture	50
35	Indian Knowledge System	103
36	Japanese	45
37	Kannada	21
38	Kashmiri	84
39	Konkani	85
40	Labour Welfare / Personnel Management / Industrial Relations/ Labour and Social	55
41	Welfare / Human Resource Management Law	50
41		58
42	Library and Information Science	59
43	Linguistics	31
44	Maithili	18
45	Malayalam	22
46	Management (including Business Admn. Mgt./Marketing / Marketing Mgt. / IndustrialRelations and Personnel Mgt. / Personnel Mgt. / Financial Mgt. /Cooperative Management)	17
47	Manipuri	35
48	Marathi	38
49	Mass Communication and Journalism	63
50	Museology & Conservation	66
51	Music	16
52	Nepali	34
53	Oriya	23
54	Pali Pali	83
55	Performing Art - Dance/Drama/Theatre	65
56	Persian	42
57	Philosophy	03
58	Physical Education	47
59	Political Science	02
	Politics including International Relations/International Studies including Defence /	
60	Strategic Studies, West Asian Studies, Southeast Asian Studies, African Studies, South Asian Studies, Soviet Studies, American Studies.	90
61	Population Studies	15
	Prakrit	91
	Psychology	04
	Public Administration	14
U-F	a word a reministration	1 1



Excellence In Assessment

S. No.	Subject	Subject
D. 110.	Subject	Code
65	Punjabi	24
66	Rajasthani	43
67	Russian	41
68	Sanskrit	25
69	Sanskrit traditional subjects (including Jyotisha/Sidhanta Jyotish/ Navya Vyakarna/ Vyakarna/ Mimansa/ Navya Nyaya/ Sankhya Yoga/ Tulanatmaka Darsan/ Shukla Yajurveda/ Madhav Vedant/ Dharmasasta/ Sahitya/ Puranotihasa /Agama).	73
70	Santali	95
71	Sindhi	101
72	Social Medicine & Community Health	81
73	Social Work	10
74	Sociology	05
75	Spanish	40
76	Tamil	26
77	Telugu	27
78	Tourism Administration and Management.	93
79	Tribal and Regional Language/Literature	70
80	Urdu	28
81	Visual Art (including Drawing & Painting/Sculpture Graphics/Applied Art/History of Art)	79
82	Women Studies	74
83	Yoga	100
84	Disaster Management	104
85	Ayurveda Biology	105

The candidates with Master's Degree in Geography (with specialization in Population Studies) or Mathematics/ Statistics are also eligible to appear in the subject "Population Studies" (Code 015).

'**'The candidates with Master's Degree in Humanities (including languages) and Social Sciences are eligible to appear in subject "Women Studies" (Code 074).

Note: General Paper on Teaching and Research Aptitude (Paper-I) is compulsory for all.

Appendix – III

List of Exam Cities for Centres of UGC - NET December 2024

Examination will be held at the following cities, provided there are sufficient numbers of candidates in the city.

S. No.	State	City	City Code
1	Andaman Nicobar	Port Blair	AN01
2	Andhra Pradesh	Anantapur	AP01
3	Andhra Pradesh	Bhimavaram	AP03
4	Andhra Pradesh	Chittoor	AP05
5	Andhra Pradesh	Eluru	AP06
6	Andhra Pradesh	Guntur	AP07
7	Andhra Pradesh	Kadapa	AP08
8	Andhra Pradesh	Kakinada	AP09
9	Andhra Pradesh	Kurnool	AP10
10	Andhra Pradesh	Machilipatnam	AP27
11	Andhra Pradesh	Nandyal	AP29
12	Andhra Pradesh	Narasaraopet	AP20
13	Andhra Pradesh	Nellore	AP11
14	Andhra Pradesh	Ongole	AP12
15	Andhra Pradesh	Proddatur	AP21
16	Andhra Pradesh	Rajahmundry	AP13
17	Andhra Pradesh	Srikakulam	AP14
18	Andhra Pradesh	Surampalem	AP23
19	Andhra Pradesh	Tadepalligudem	AP30
20	Andhra Pradesh	Tirupathi	AP16
21	Andhra Pradesh	Vijayawada	AP17
22	Andhra Pradesh	Visakhapatnam	AP18
23	Andhra Pradesh	Vizianagaram	AP19
24	Arunachal Pradesh	Naharlagun	AL01
25	Assam	Dibrugarh	AM06
26	Assam	Guwahati	AM02
27	Assam	Jorhat	AM03
28	Assam	Silchar	AM04
29	Assam	Tezpur	AM05
30	Bihar	Arrah	BR09
31	Bihar	Aurangabad (Bihar)	BR01
32	Bihar	Bhagalpur	BR02
33	Bihar	Bihar Sharif	BR38
34	Bihar	Darbhanga	BR04
35	Bihar	Gaya	BR05
36	Bihar	Muzaffarpur	BR06
37	Bihar	Patna	BR07
38	Bihar	Purnea	BR08
39	Bihar	Rohtas	BR41
40	Bihar	Samastipur	BR12
41	Chandigarh	Chandigarh /Sahibzada Ajit Singh Nagar	CH01



S. No.	State	City	City Code
42	Chhattisgarh	Ambikapur	CG13
43	Chhattisgarh	Bhilai Nagar	CG11
44	Chhattisgarh	Bilaspur (Ch)	CG02
45	Chhattisgarh	Durg	CG12
46	Chhattisgarh	Jagdalpur	CG04
47	Chhattisgarh	Raipur	CG03
48	Dadra & Nagar Haveli	Silvassa	DN01
49	Delhi	New Delhi	DL01
50	Diu	Diu	DD02
51	Goa	Panaji / Mapusa	GO03
52	Gujrat	Ahmedabad	GJ01
53	Gujrat	Anand	GJ02
54	Gujrat	Bhuj	GJ33
55	Gujrat	Gandhinagar	GJ32
56	Gujrat	Himatnagar	GJ32 GJ14
57	Gujrat	Jamnagar	GJ06
58	Gujrat	Junagadh	GJ07
59	Gujrat	Mehsana	GJ31
60	Gujrat	Rajkot	GJ10
61	Gujrat	Surat	GJ10
62	Gujrat	Vadodara	GJ11
63	Gujrat	Vapi	GJ36
64	Haryana	Ambala	HR01
65	Haryana	Faridabad	HR03
66	Haryana	Gurugram	HR02
67	Haryana	Hisar	HR10
68	Himachal Pradesh	Bilaspur (Himachal Pradesh)	HP13
69	Himachal Pradesh	Hamirpur (Himachal Pradesh)	HP03
70	Himachal Pradesh	Kangra	HP16
70	Himachal Pradesh	Kullu	HP10
72	Himachal Pradesh	Mandi	HP08
73	Himachal Pradesh	Shimla	HP06
74	Himachal Pradesh	Una	HP09
75	Jammu & Kashmir	Jammu	JK02
76	Jammu & Kashmir	Pulwama	JK02 JK06
77	Jammu & Kashmir	Samba	JK11
78	Jammu & Kashmir		JK04
78	Jharkhand	Srinagar (J & K) Bokaro	JH01
80	Jharkhand	Dhanbad	JH02
80	Jharkhand	Hazaribagh	JH05
82	Jharkhand	Jamshedpur	JH03
83	Jharkhand	Ramgarh	JH15
84	Jharkhand	Ranchi Rollori (Rollory)	JH04
85	Karnataka	Ballari (Bellary)	KK01
86	Karnataka	Belagavi (Belgaum)	KK02



S. No.	State	City	City Code
87	Karnataka	Bengaluru	KK04
88	Karnataka	Chikkamagaluru	KK23
89	Karnataka	Davanagere	KK06
90	Karnataka	Dharwad	KK10
91	Karnataka	Hassan	KK09
92	Karnataka	Hubballi (Hubli)	KK27
93	Karnataka	Kalaburagi (Gulbarga)	KK08
94	Karnataka	Mangaluru (Mangalore)	KK12
95	Karnataka	Mysuru (Mysore)	KK14
96	Karnataka	Shivamogga (Shimoga)	KK15
97	Karnataka	Tumakuru	KK16
98	Karnataka	Udupi	KK38
99	Kerala	Alappuzha	KL22
100	Kerala	Chengannur	KL23
101	Kerala	Ernakulam	KL24
102	Kerala	Idukki	KL05
103	Kerala	Kannur	KL07
104	Kerala	Kasaragod	KL08
105	Kerala	Kollam	KL09
106	Kerala	Kottayam	KL11
107	Kerala	Kozhikode	KL12
108	Kerala	Malappuram	KL13
109	Kerala	Moovattupuzha	KL25
110	Kerala	Palakkad	KL15
111	Kerala	Pathanamthitta	KL16
112	Kerala	Piyyannur	KL21
113	Kerala	Thiruvananthapuram	KL17
114	Kerala	Thrissur	KL18
115	Kerala	Wayanad	KL19
116	Ladakh	Kargil	LK01
117	Lakshadweep	Kavaratti	LD01
118	Leh Ladhak	Leh	LL01
119	Madhya Pradesh	Balaghat	MP01
120	Madhya Pradesh	Bhopal	MP03
121	Madhya Pradesh	Gwalior	MP06
122	Madhya Pradesh	Indore	MP07
123	Madhya Pradesh	Jabalpur	MP08
124	Madhya Pradesh	Khandwa	MP29
125	Madhya Pradesh	Sagar	MP12
126	Madhya Pradesh	Satna	MP13
127	Madhya Pradesh	Ujjain	MP15
128	Maharashtra	Ahmednagar	MR01
129	Maharashtra	Akola	MR02
130	Maharashtra	Amravati	MR03
131	Maharashtra	Beed	MR30



133 134 135	Maharashtra Maharashtra Maharashtra	City Bhandara Buldhana	City Code MR31
133 134 135	Maharashtra		
134 135		Duitulalla	MR32
135		Chandrapur	MR09
	Maharashtra	Chhatrapati Sambhaji Nagar	MR04
130	Maharashtra	Dhule	MR10
137	Maharashtra	Gadchiroli	MR40
	Maharashtra	Jalgaon	MR13
	Maharashtra	Jalna	MR42
	Maharashtra	Kolhapur	MR14
	Maharashtra	Latur	MR15
	Maharashtra	Mumbai/ Navi Mumbai	MR43
	Maharashtra	Nagpur	MR17
	Maharashtra	Nanded	MR18
	Maharashtra	Nashik	MR19
	Maharashtra	Parbhani	MR38
	Maharashtra	Pune	MR22
	Maharashtra	Ratnagiri	MR33
	Maharashtra	Sangli	MR25
	Maharashtra	Satara	MR26
	Maharashtra	Solapur	MR27
	Maharashtra	Thane	MR28
	Maharashtra	Wardha	MR29
	Maharashtra	Yavatmal	MR34
	Manipur	Imphal	MN01
	Meghalaya	Shillong	MG01
	Meghalaya	Tura	MG02
	Mizoram	Aizawl	MZ01
	Nagaland	Dimapur	NL01
	Nagaland	Kohima	NL02
	Odisha	Angul	OR10
	Odisha	Balangir	OR20
	Odisha	Balasore (Baleswar)	OR01
	Odisha	Baragarh	OR21
	Odisha	Baripada/Mayurbanj	OR12
	Odisha	Berhampur-Ganjam	OR03
	Odisha	Bhadrak	OR11
	Odisha	Bhubaneswar	OR04
	Odisha	Cuttack	OR05
	Odisha	Dhenkanal	OR06
	Odisha	Jagatsinghpur	OR17
	Odisha	Jajpur	OR13
	Odisha	Jeypore (Odisha)	OR19
	Odisha	Kendrapara	OR14
	Odisha	Kendujhar (Keonjhar)	OR15
	Odisha	Puri	OR16



S. No.	State	City	City Code		
177	Odisha	Rayagada	OR26		
178	Odisha	Rourkela	OR08		
179	Odisha	Sambalpur	OR09		
180	Puducherry	Puducherry	PO01		
181	Punjab	Amritsar	PB01		
182	Punjab	Bhatinda PBC			
183	Punjab	Jalandhar/Phagwara	PB04		
184	Punjab	Ludhiana	PB05		
185	Punjab	Pathankot	PB07		
186	Punjab	Patiala/Fatehgarh Sahib	PB08		
187	Rajasthan	Ajmer	RJ01		
188	Rajasthan	Alwar	RJ02		
189	Rajasthan	Bharatpur	RJ16		
190	Rajasthan	Bhilwara	RJ12		
191	Rajasthan	Bikaner	RJ05		
192	Rajasthan	Dausa	RJ17		
193	Rajasthan	Hanumangarh	RJ23		
194	Rajasthan	Jaipur	RJ06		
195	Rajasthan	Jodhpur	RJ07		
196	Rajasthan	Kota	RJ08		
197	Rajasthan	Sikar	RJ09		
198	Rajasthan	Sriganganagar	RJ10		
199	Rajasthan	Udaipur	RJ11		
200	Sikkim	Gangtok	SM01		
201	Tamil Nadu	Chennai	TN01		
202	Tamil Nadu	Coimbatore	TN02		
203	Tamil Nadu	Cuddalore	TN03		
204	Tamil Nadu	Dharmapuri	TN26		
205	Tamil Nadu	Dindigul	TN27		
206	Tamil Nadu	Erode	TN28		
207	Tamil Nadu	Kanchipuram	TN05		
208	Tamil Nadu	Kanyakumari	TN06		
209	Tamil Nadu	Karur	TN29		
210	Tamil Nadu	Krishnagiri	TN21		
211	Tamil Nadu	Madurai	TN08		
212	Tamil Nadu	Nagercoil	TN24		
213	Tamil Nadu	Namakkal	TN10		
214	Tamil Nadu	Pudukkottai	TN31		
215	Tamil Nadu	Ramanathapuram	TN32		
216	Tamil Nadu	Salem	TN11		
217	Tamil Nadu	Sivaganga	TN33		
218	Tamil Nadu	Thanjavur	TN12		
219	Tamil Nadu	Thoothukudi	TN13		
220	Tamil Nadu	Tiruchirappalli	TN14		
221	Tamil Nadu	Tirunelveli	TN15		



S. No.	State	City	City Code
222	Tamil Nadu	Tirupur	TN22
223	Tamil Nadu	Tiruvallur	TN34
224	Tamil Nadu	Tiruvannamalai	TN35
225	Tamil Nadu	Vellore	TN18
226	Tamil Nadu	Viluppuram	TN23
227	Tamil Nadu	Virudhunagar	TN20
228	Telangana	Hyderabad	TL22
229	Telangana	Jagtial	TL15
230	Telangana	Karimnagar	TL02
231	Telangana	Khammam	TL03
232	Telangana	Kothagudem	TL17
233	Telangana	Mahabubnagar	TL04
234	Telangana	Nalgonda	TL05
235	Telangana	Nizamabad	TL08
236	Telangana	Siddipet	TL11
237	Telangana	Suryapet	TL09
238	Telangana	Warangal	TL07
239	Tripura	Agartala	TA01
240	Uttar Pradesh	Agra	UP01
241	Uttar Pradesh	Akbarpur (Ambedkar Nagar)	UP25
242	Uttar Pradesh	Aligarh	UP02
243	Uttar Pradesh	Ayodhya	UP21
244	Uttar Pradesh	Azamgarh	UP19
245	Uttar Pradesh	Ballia	UP20
246	Uttar Pradesh	Bareilly	UP04
247	Uttar Pradesh	Bulandshahr	UP29
248	Uttar Pradesh	Chandauli	UP41
249	Uttar Pradesh	Firozabad	UP22
250	Uttar Pradesh	Ghaziabad	UP07
251	Uttar Pradesh	Ghazipur	UP23
252	Uttar Pradesh	Gorakhpur	UP08
253	Uttar Pradesh	Jhansi	UP10
254	Uttar Pradesh	Kanpur	UP11
255	Uttar Pradesh	Lucknow	UP12
256	Uttar Pradesh	Mathura	UP13
257	Uttar Pradesh	Mau	UP35
258	Uttar Pradesh	Meerut	UP14
259	Uttar Pradesh	Moradabad	UP15
260	Uttar Pradesh	Muzaffarnagar	UP16
261	Uttar Pradesh	Noida / Greater Noida	UP09
262	Uttar Pradesh	Pratapgarh	UP43
263	Uttar Pradesh	Prayagraj	UP03
264	Uttar Pradesh	Rai Bareilly	UP37
265	Uttar Pradesh	Saharanpur	UP38
266	Uttar Pradesh	Varanasi	UP18



S. No.	State	City	City Code
267	Uttarakhand	Almora	UK09
268	Uttarakhand	Dehradun	UK01
269	Uttarakhand	Haldwani	UK02
270	Uttarakhand	Pauri Garhwal	UK08
271	Uttarakhand	Roorkee	UK06
272	West Bengal	Asansol	WB01
273	West Bengal	Bankura	WB16
274	West Bengal	Burdwan (Bardhaman)	WB02
275	West Bengal	Durgapur	WB04
276	West Bengal	Hooghly	WB06
277	West Bengal	Howrah	WB07
278	West Bengal	Kalyani	WB08
279	West Bengal	Kolkata	WB10
280	West Bengal	Murshidabad/Baharampur	WB21
281	West Bengal	Paschim Medinipur	WB13
282	West Bengal	Purba Medinipur	WB14
283	West Bengal	Siliguri	WB11
284	West Bengal	Suri	WB22

(Disclaimer: NTA has reserves right to change the centre and city at any time, subject to availability.)

 ${\bf Appendix-IV}$

List of Subjects at Post Graduation level and their codes

Subjects of Post Graduation	Code
Economics	801
Political Science	802
Philosophy	803
Psychology	804
Sociology	805
History	806
Anthropology	807
Commerce	808
Education	809
Social Work	810
Defence and Strategic Studies	811
Home Science	812
Public Administration	813
Population Studies	814
Music	815
Management	816
Maithili	817
Bengali	818
Hindi	819
Kannada	820
Malayalam	821
Oriya	822
Sculpture	823
Sanskrit	824
Tamil	825
Telugu	826
Urdu	827
Arabic	828
English	829
Linguistics	830
Chinese	831
Dogri	832
Nepali	833
Manipuri	834
Assamese	835
Gujarati	836
Marathi	837
French	838
Spanish	839
Russian	840
Persian	841
Rajasthani	842
German	843
	844
Adult Education / Continuing Education	845
Adult Education/ Continuing Education	
Andragogy / Non Formal Education	846
Physical Education	847
Arab Culture and Islamic Studies	848
Indian Culture	849
Labour Welfare/ Personnel	850
Management/ Industrial Relations/	
Labour and Social Welfare/ Human	
Resource Management	

Subjects of Post Graduation	Code
Law	851
Library and Information Science	852
Buddhist	853
Comparative Study of Religions	854
Mass Communication and Journalism	855
Performing Arts – Dance/ Drama/ Theatre	856
Museology & Conservation	857
Archaeology	858
Criminology	859
Tribal and Regional Language/ Literature	860
Folk Literature	861
Comparative Literature	862
Sanskrit Traditional Subjects	863
Jyotisha	864
SidhantaJyotisha	865
NavyaVyakarna	866
Vyakarna	867
Mimamsa	868
NavyaNyaya	869
Sankhya Yoga	870
TulanatmakaDarsana	871
Shukla Yojurveda	872
Madhv Vedanta	873
Dharma Sastra	874
Sahitya	875
Puranaitihasa	876
Agama	877
Women Studies	878
Visual Art	879
Drawing & Painting	880
Computer Science and Applications	881
Konkani	882
Kashmiri	883
Pali	884
Forensic Science	885
Social Medicine & Community Health	886
Geography	887
History of Art	888
Applied Art	889
Graphics	890
Electronic Science	891
Environmental Sciences	892
International and Area Studies	893
Prakrit	894
Human Rights and Duties	895
Tourism Administration and Management	896
Punjabi	897
Advaita Vedanta	898
Bodo	899
Santali	900
	200

APPENDIX – V

List of Post-Graduation Courses and their Codes

Post Graduation Courses	Code
Master of Ayurvedacharya (Ayurvedacharya)	01
Master of Acharya (Acharya)	02
Master of Law (LLM)	03
Master of Architecture (M. Arch.)	04
Master of Commerce (M.Com)	05
Master of Dance (M. Dance)	06
Master of Education (M.Ed.)	07
Master of Library Science (M. Lib. Sc.)	08
Master of Literature (M.Litt.)	09
Master of Music (M.Mus)	10
Master of Pharmacy (M.Pharm.)	11
Master of Business Administration (MBA)	12
Master of Computer Applications (MCA)	13
Master of Financial Management (M.F.M.)	14
Master of Human Resource Development (M.H.R.D.)	15
Master of International Business (M.LB)	16
Master of Marketing Management (M. Mkt. M.)	17
Master of Optometry (M. Optom.)	18
Master of Hospital Administration (MHA)	19
Master of Journalism and Mass Communication (MJMC)	20
Master of Mass Communication (MMC)	21
Master of Occupational Therapy (MOT)	22
Master of Public Health (MPH)	23
Master of Social Work (MSW)	24
Master of Planning (M. Plan)	25
Master of Science (M.Sc.)	26
Master of Statistics (M. Stat.)	27
Master of Technology (M.Tech.)	28
Master of Veterinary Science (M.V.Sc.)	29
Master of Arts (MA)	30
Master of Foreign Trade (M.E.T.)	31
Master of Physical Education (M.P.Ed.)	32
Master of Tourism Management (MTM)	33
Master of Physical Education and Sports Sciences (MPES)	34
CA/CS/ ICWA	35
Other	36

Appendix - VI

List of States/ Union Territories and their Codes

Name of State/UT (In Alphabetical order)	Code
ANDAMAN & NICOBAR ISLANDS	01
ANDHRA PRADESH	02
ARUNACHAL PRADESH	03
ASSAM	04
BIHAR	05
CHANDIGARH	06
CHHATTISGARH	07
DADRA & NAGAR HAVELI	08
DAMAN & DIU	09
DELHI/NEW DELHI	10
GOA	11
GUJARAT	12
HARYANA	13
HIMACHAL PRADESH	14
JAMMU & KASHMIR	15
JHARKHAND	16
KARNATAKA	17
KERALA	18
LADAKH	19
LAKSHADWEEP	20
MADHYA PRADESH	21
MAHARASHTRA	22
MANIPUR	23
MEGHALAYA	24
MIZORAM	25
NAGALAND	26
ODISHA	27
PUDUCHERRY	28
PUNJAB	29
RAJASTHAN	30
SIKKIM	31
TAMIL NADU	32
TELANGANA	33
TRIPURA	34
UTTAR PRADESH	35
UTTARAKHAND	36
	30

Appendix - VII

Procedure for Appearing in Computer Based Test (CBT)

- (a) A computer terminal (node) indicated Roll Number will be allocated to each candidate. Candidates should find and sit on their allocated computers only. Any candidate found to have changed room/hall or the computer on their own rather than the one allotted would be liable to cancellation of candidature and no plea in this regard would be entertained.
- (b) The computer terminal allotted to the candidate will display a Welcome login screen, Candidate's photograph and subject opted by the candidate. For login, the candidate will have to enter **login-ID** and **password**.
- (c) After logging in, the candidate shall be able to see the detailed instructions for the examination. Candidates are advised to go through the instructions carefully regarding the type of questions and Marking Scheme. At the designated time of the start of the examination, the candidates will be able to proceed and see the questions on the computer screen.

The keyboard attached to the computer, if any, will be disabled during the entire duration of the examination. Depending on the type of question, the answers to questions can either be entered by clicking on the virtual on-screen keyboard (numeric or otherwise) using the computer mouse or by clicking the chosen option(s) using the computer mouse.

Candidates will have the option to change/modify answers already entered anytime during the entire duration of the examination.

In case the computer/mouse allotted to any candidate malfunctions anytime during the test, the candidate will be immediately allotted to another computer system and the time lost due to this will be adjusted in the server so as to give the candidate the full allotted time.

- (d) The on-screen computer clock counter of every candidate will be set at the server. The countdown timer in the top right side of computer screen will display the time remaining (in minutes) available for the candidate to complete the examination. When the timer reaches zero, the examination will end by itself. Candidate will not be required to end or submit the examination.
- (e) The Question Palette displayed on the right side of screen will show the status of each question using one of the following text/color codes/symbols.
 - 1 You have not visited the question yet.
 - 2 You have not answered the question.
 - 3 You have answered the question.
 - 4 You have NOT answered the question but have marked the question for review.
 - 5 The question(s) "answered and marked for Review" will be considered for evaluation.

The question(s) "Answered and Marked for Review" status for a question indicates that candidate would like to have a relook at that question again. A candidate has the option of answering a question and simultaneously placing it under "Marked for Review", these answers will be considered for evaluation.

However, if a candidate has simply put "Marked for Review" for a question without answering it, the

corresponding question 'Marked for Review' without an answer will not be considered for evaluation. It

may be noted that a candidate can return to any "Marked for Review" question any time during the

examination by clicking on the corresponding question number icon displayed on the Question Palette of

the corresponding section.

(f) Candidate can click on an arrow/symbol which appears to the left of question palette to collapse the question palette thereby maximizing the question viewing window. To view the question palette again, candidate can click on arrow/symbol which appears on the right side of question window.

- (g) Candidate can click to navigate to the bottom and to navigate to the top of the question area, without scrolling. Using the computer mouse the candidate can scroll up and down the question viewing area for viewing the entire question.
- (h) The full paper can be viewed by clicking the "Question Paper" icon on the top right corner of the screen.
- (i) Blank Sheets for doing rough work/calculations shall be provided to the candidates. The Blanks Sheets would have a Header page for the candidates to write down his/her Name and Roll Number. All calculations/writing work are to be done only in the Blank Sheets provided at the Centre in the Examination Room/Hall and on completion of the test, candidates must hand over the rough sheets to the invigilator on duty in the Room/Hall.

(j) Navigating to a Question

To navigate between questions within a Paper, candidate needs to do the following:

- (i) Click on the question number in the Question Palette at the right of the screen to go to that numbered question directly. Note that using this option does NOT save the answer to the currently displayed question.
- (ii) Click on "Save & Next" to save the answer to any question. Clicking on "Save & Next" will save the answer for the current question and the next question will be displayed on the candidate's computer screen.
- (iii)Click on "Mark for Review & Next" to mark a question for review (without answering it) and proceed to the next question.

(k) Answering a Question

To navigate between questions within a Paper, candidate needs to do the following:

- (i) Procedure for answering a multiple-choice type of question:
 - a. To select the option(s), click on the corresponding button(s) of the option(s).



Excellence In Assessment

- b. To deselect the chosen answer, click on the button of the chosen option again or click on the "Clear Response" button.
- c. To save the answer, the candidate MUST click on the "Save & Next" button.
- d. To mark the question for review (without answering it), click on the "Mark for Review & Next" button.

(ii) Navigating through sections:

- a. Sections on the question paper are displayed on the top bar of the screen. Questions in a section can be viewed by clicking on the section name. The section in which the candidate is currently viewing will be highlighted.
- b. After clicking the "Save & Next" button on the last question for a section, candidate will automatically be taken to the first question of the next section.
- c. Candidate can shuffle between sections and questions within sections any time during the examination as per the convenience only during the time stipulated.
- d. Candidate can view the corresponding section summary as part of the legend that appears in every section above the question palette.

(iii)Procedure for answering questions that require inputs from on-screen virtual keyboard (numeric or otherwise):

- a. Candidate will have to use the on-screen virtual keyboard (that would be displayed just below the question statement of these types of questions) and the attached computer mouse to enter his/her answer in the space provided for answer.
- b. The answer can be changed, if required, anytime during the test. To save the answer, the candidate MUST click on the "Save & Next "button.
- c. To mark the question for review (without answering it), click on the "Mark for Review & Next" button.

The candidate will have the option to change previously saved answers to any question, anytime during the entire duration of the test. To change the answer to a question that has already been answered, first select the corresponding question from the Question Palette, then click on "Clear Response" to clear the previously entered answer and subsequently follow the procedure for answering that type of question.

(iv) Rough Work:

All calculations/writing work is to be done only in the rough sheet provided at the Centre in the examination Room/Hall and on completion of the test candidates must hand over the rough sheets to the invigilator on duty in the Room/Hall.

Appendix - VIII

National Testing Agency (NTA)

Procedure to be adopted for compilation of NTA scores for Multi Shifts Papers (Normalization procedure based on Percentile Score)

NTA may conduct examinations on multiple dates, generally in two shifts per day. The candidates will be given different sets of questions per shift, and it is quite possible that in spite of all efforts of maintaining equivalence among various question papers, the difficulty level of these question papers administered in different Shifts may not be exactly the same. Some of the candidates may end up attempting a relatively tougher set of questions when compared to other sets. The candidates who attempt the comparatively tougher Examination are likely to get lower marks as compared to those who attempt the easier one. In order to overcome such a situation, "Normalization procedure based on Percentile Score" will be used for ensuring that candidates are neither benefitted nor disadvantaged due to the difficulty level of the examination. With the objective of ensuring that a candidate's true merit is identified, and that a level playing field is created in the above context, the Normalization Procedure, set out below shall be adopted, for compiling the NTA scores for multi session papers.

The process of Normalization is an established practice for comparing candidate scores across multisession papers and is similar to those being adopted in other large educational selection tests conducted in India. For normalization across sections, NTA shall use the percentile equivalence.

Percentile Scores: Percentile scores are scores based on the relative performance of all those who appear for the examination. Basically, the marks obtained are transformed into a scale ranging from 100 to 0 for each session of examinees.

The Percentile Score indicates the percentage of candidates that have scored EQUAL TO OR BELOW (same or lower raw scores) that particular Percentile in that examination. Therefore, the topper (highest score) of each session will get the same Percentile of 100 which is desirable. The marks obtained in between the highest and lowest scores are also converted to appropriate Percentiles.

The Percentile score instead of the raw marks of the candidate shall be used for preparation of the merit lists.

The Percentile Scores will be calculated up to 7 decimal places to avoid bunching effect and reduce ties.

The Percentile score of a Candidate is calculated as follows:

100 X Number of candidates appeared in the 'Session' with raw score EQUAL TO OR LESS than the candidate.

Total number of the candidates appeared in the 'Session'

Note: The Percentile of the Total shall **NOT be** an aggregate or average of the Percentile of individual subject.

Percentile score is not the same as percentage of marks obtained.

Example: Suppose a test was held in 4 Shifts of examinees as per details given below: -

(Allocation of Days and shifts were done randomly)

(a) Distribution of candidates were as follows:

Session-1: Day-1 Shift-1, Session-2: Day-1 Shift-2, Session-3: Day-2 Shift-1 and Session-4: Day-2 Shift-2

Session	Day/Shift	No of Candidates			Marks	
		Absent	Appeared	Total	Highest	Lowest
Session-1	Day-1 Shift-1	3974	28012	31986	335	-39
Session-2	Day-1 Shift-2	6189	32541	38730	346	-38
Session-3	Day-2 Shift-1	6036	41326	47362	331	-49
Session-4	Day-2 Shift-2	9074	40603	49677	332	-44
Total (Sess	sion-1 to Session-4)	25273	142482	167755	346	-49

In this method of scoring the HIGHEST RAW SCORE in each paper (irrespective of the raw scores) will be the 100 Percentile indicating that 100% of candidates have scores equal to or lesser than the highest scorer/topper for that session.

Highest Raw Score and Percentile Score: All the highest raw scores will have normalized Percentile Score of 100 for their respective session.

Session	Total Candidates Appeared	Highest Raw Score	Candidates who scored EQUAL OR LESS THAN Highest Raw Score	Percentile Score	Remarks
Session-1	28012	335	28012	100.0000000 [(28012/28012) *100]	i.e. all the highest
Session -	32541	346	32541	100.0000000 [(32541/32541) *100]	raw scores would be normalized to 100
Session -	41326	331	41326	100.0000000 [(41326/41326) *100]	Percentile Score for their respective
Session -	40603	332	40603	100.0000000 [(40603/40603) *100]	session.

Lowest Raw Score and Percentile Score: Percentile Score of all the lowest raw scores will depend on the total number of candidates who have taken the Examination for their respective session.

Session	Total Candidates Appeared	Lowest Raw Score	Candidates who scored EQUAL OR LESS THAN Lowest Raw Score	Percentile Score	Remarks
Session -1	28012	-39	1	0.0035699 [(1/28012) *100]	i.e. Percentile Score of all the lowest raw
Session -2	32541	-38	1		scores are different i.e. Percentile Score depend
Session -3	41326	-49	1	0.0024198 [(1/41326) *100]	on the total number of candidates who have
Session -4	40603	-44	1	0.0024629 [(1/40603) *100]	taken the Examination for their respective session.

The following is a further explanation of the interpretation of the raw scores and Percentile Score in Session-3 (Day-2 and Shift-1) with 41326 candidates who have taken the examination.

Candidate	Percentile Score	No of Candidates	Raw Score	Remark
A	100.000000 [(41326/41326) *100]	1	331	Indicates that amongst those appeared, 100% have scored either EQUAL TO OR LESS THAN the candidate A (331 raw score). It also indicates that no candidate has scored more than the candidate A (331 raw score).
В	90.1224411 [(37244/41326) *100]	77	121	Indicates that amongst those appeared, 90.1224411% have scored either EQUAL TO OR LESS THAN the candidate B (121 raw score). It also indicates that remaining candidates have scored more than candidate B (121 raw score).
С	50.4549194 [(20851/41326) *100]	381	41	Indicates that amongst those appeared, 50.4549194% have scored either EQUAL TO OR LESS THAN the candidate C (41 raw score).

Excellence In Assessment

				It also indicates that remaining those appeared have scored more than candidate C (41 raw score).
D	31.7040120 [(13102/41326) *100]	789	25	Indicates that amongst those appeared, 31.7040120% have scored either EQUAL TO OR LESS THAN the candidate D (25 raw score) It also indicates that remaining candidates have scored more than candidate D (25 raw score).
E	1.1034216 [(456/41326) *100]	100	-15	Indicates that amongst those appeared, 1.1034216% have scored either EQUAL TO OR LESS THAN the candidate E (-15 raw score) It also indicates that remaining candidates have scored more than candidate E (-15 raw score)

STEP-BY-STEP PROCEDURE FOR NORMALIZATION AND PREPARATION OF RESULT:

Step-1: Distribution of Examinees in two shifts:

Candidates have to be distributed into two Shifts randomly so that each session has approximately equal number of candidates. These two Shifts would be as follows:

Session-1: Day-1 Shift-1, Session-2: Day-1 Shift-2

In the event of more number of days or less number of shifts, the candidates will be divided accordingly. This will ensure that there is no bias in the distribution of candidates who shall take the examination. Further, with a large population of examinees spread over the entire country the possibility of such bias becomes remote.

Step-2: Preparation of Results for each Session:

The Examination results for **each session** would be prepared in the form of

- Raw Scores
- > Percentiles Scores of Total raw scores.

The Percentiles would be calculated for each candidate in the Session as follows:

Let TP1 be the Percentile Scores of Total Raw Score of that candidate.

Total Percentile
(TP1):

No. of candidates appeared from the session with raw score
EQUAL TO OR LESS than T1 score

Total No. of candidates appeared in the session

Step-3: Compilation of NTA score and Preparation of Result:

The Percentile scores for the Total Raw Score for all the Shifts (Shif-1: Day – 1 Shift – 1, Shift-2: Day – 1 Shift – 2) as calculated in Step-2 above would be merged and shall be called the NTA scores which will then be used for compilation of result and further processing for deciding the allocation.

In the events of the percentiles for the multi-shifts being dissimilar / unequal, the lowest will be the eligibility cut-off for that category for all candidates (i.e. all shifts).

For Example: In the Examination held in two shifts, if the 40% marks correspond to a Percentile score of 78 in Shift 1 and 79 in Shift 2, then all those equal to or above 78 percentiles (Percentile score of 100 to 78) in both shifts will become eligible in General Category. Similar method will be adopted for the other categories to determine eligibility cut-offs. In case the Examination is held in more number of shifts the same principle shall apply.

Appendix - IX

Procedure to be adopted for conversion of NTA scores into normalized marks for multi-shifts Papers
(Normalization procedure based on Percentile and Equi- percentile method for determination of Normalized score)

Need for Normalization

For several subjects, the UGC – NET may planned in multiple shifts. Since the question papers for any subject in different shifts are different and it is quite possible that despite all the best possible efforts of maintaining equivalence among various question papers, the difficulty level of these question papers administered in different Shifts may not be the same or similar. Some of the candidates might have ended up attempting a relatively tougher set of questions when compared to other sets. The candidates who attempted the comparatively tougher examination are likely to get lower marks as compared to those who attempted the easier one; the scores of the students across shifts are not directly comparable. There is a need for normalizing the marks across shifts to make them amenable to such comparisons.

A Committee headed by a Senior Professor from the Indian Statistical Institution Delhi and comprising of Senior Professors from the Indian Institute of Technology Delhi and the University of Delhi had detailed deliberations to arrive at the methodology.

As already intimated in the Information Bulletin of UGC – NET December 2024 the raw score of each candidate in each subject will be normalized using the Equi-percentile method. This is done separately for each subject for which the examination is held in multiple shifts.

For each subject for which the examination is held in multiple shifts, the raw score for each candidate appearing for the subject will be converted into NTA Score (Percentile Score & Normalized Score) in the following three steps.

Step 1: Convert Raw Scores into Percentile Scores.

The percentiles are calculated separately for each shift.

Record the number of candidates who have appeared in a shift. Denote this number by N.

Sort all the candidates in one shift in decreasing order of their marks.

Note the raw marks for each candidate. Suppose this is denoted by T. Count the number of candidates in that shift whose raw scores are less than or equal to T. Denote this number by m.

The percentile score for this candidate is then calculated as:

$$\mathbf{P} = \frac{m}{100}$$

Illustration:

Suppose that the examination in a certain subject is held in two different shifts, S1 and S2, say. Consider six candidates A, B, C, D, E, and F out of which A, B, and C are from shift S1 and the other three are from shift S2.

Let the raw marks of the six candidates be xA, xB, xC (shift S1 marks) and yD, yF (shift S2 marks).

For candidates A, B, and C, the percentiles are calculated using the total marks obtained by

candidates appearing in shift S1 (in the same subject) as explained above.

Similarly, for candidates D, E, and F, the percentiles are calculated using the total marks obtained by candidates appearing in shift S2 (in the same subject) as explained above.

Let the respective percentiles be denoted by PA, PB, PC, PD, PE, and PF.

The above data is summarized in the following table. The terms in red colour indicate that these are the output of this step.

Shift S1		Shift S2			
Candidate Raw score Percentile			Candidate	Raw score	Percentile
A	X_{A}	PA	D	Y_D	PD
В	X_{B}	PB	E	Y_{E}	PE
С	X _C	PC	F	$Y_{\rm F}$	PF

Since the calculation for percentiles in any shift depends only on the data from that shift alone, there is a separate table for each shift.

Step 2: Pull the percentiles to the marks scale for each session to getaNormalized Score.

The data across all Shifts tabulated at the end of *step 1* is collated into a single table.

The columns for the shift-wise raw score should be kept separate.

All the records are then sorted in decreasing order of the percentiles.

Illustration (Continued):

In the illustrative example given above, suppose that the percentiles of the six candidates satisfy

$$PE>PA>PC=PF>PB>PD$$

Then the collated table would look as given below:

Candidate	Percentile	RawscoreS1	RawScoreS2
Е	PE	_	Y_D
A	PA	X_A	_
C&F	PC=PF	X_{B}	$Y_{\rm E}$
В	PB	X_{C}	_
D	PD	-	Y_{F}

Candidate C from shift S1 and candidate F from shift S2 have the same percentile. The relevant entries under "Raw Score S1" and "Raw Score S2" are the actual raw scores xC and yF respectively. This has the obvious interpretation that marks xC of shift S1 are equivalent to marks yF of shift S2.

Candidates A and B, appearing in shift S1, have a blank entry in column "Raw Score S2", as there is no corresponding candidate having exactly the same percentile from shift S2. Similarly, Candidates D and E, appearing in shift S2, have a blank entry in column "Raw Score S1", as there is no corresponding candidate having exactly the same percentile from shift S1.

• In the remaining part of this Step 2, the blank entries in the two "Raw Score" columns are filled

up using linear interpolation.

• Consider a record (row) whose entry in the column "Raw Score S1" is blank. The blank will be replaced by the interpolated score X which is calculated as:

$$X = x_1 + \frac{x_2 - x_1}{p_2 - p_1} (P - p_1)$$

Where:

P is the corresponding entry in the "Percentile" column

 x_1 is the first *non-blank* entry BELOW X. i.e., $x_1 < X$ and there is noother non-blank entry in the column between x_1 and X.

x2 is the first *non-blank* entry $ABOVE\ X$. *i.e.*, x2>X and there is no other non-blank entry in the column between x2 and X.

p1 is the entry in the "Percentile" column corresponding to x1 from the column "Raw Score S1".

p2 is the entry in the "Percentile" column corresponding to x2 from the column "Raw Score S1".

Note that there may be several blank entries between x_1 and x_2 .

All the blank entries in column "Raw Score S1" can now be replaced by the interpolated values.

The blank entries in column "Raw Score S2" are also replaced using a similar procedure.

Illustration (Continued):

The table in the illustrative example would look like the following, where the entries in red indicate the additional output at the end of this step.

Candidate	Percentile	Raw Score S1	Raw Score S2
E	PE	XE	УE
A	PA	X_{A}	YA
C&F	PC=PF	X_{C}	УF
В	PB	X_{B}	YB
D	PD	XD	УD

Step3: Calculation of the Normalized Score

Now for each subject, there is a score assigned to each percentile value for each session. The Normalized score, **Z**, corresponding to a percentile value *P*, is calculated as:

Z= Average of
$$(u , u, u, u, \dots u) = \frac{u_A + u_B + u_C + \dots + u_t}{t}$$

Where uA, uB, ... ut denote the raw scores corresponding to the percentile P ineach of the different Shifts

Illustration (Continued):

The **final** table in the *illustrative example* would be as follows:

Candidate	Percentile	Raw ScoreS1	Raw ScoreS2	Normalized Score
E	PE	XE	УE	$(XE + y_E)/2$
A	PA	X_A	Y_A	$(x_A + Y_A)/2$
C&F	PC=PF	$X_{\rm C}$	УF	$(x_C + y_F)/2$
В	PB	X_{B}	YB	$(x_B + Y_B)/2$
D	PD	XD	УD	$(XD + y_D)/2$

Step-by-Step Procedure for Converting from Raw Score to Normalized Score: -

Example: Suppose a test was held in 4 phases of examinees as per details given below: (Allocation of Days and shifts were done randomly)

Session Day	Shift	No of Candidates			Raw Score		
	Sint	Absent	Appeared	Total	Highest	Lowest	
Session-1	Day-1	Shift-1	3974	28012	31986	200	-40
Session-2	Day-1	Shift-2	6189	32541	38730	194	-36
Session-3	Day-2	Shift-1	6036	41326	47362	188	-36
Session-4	Day-2	Shift-2	9074	40603	49677	200	-40
Total (Sessi	on-1 to S	ession-4)	25273	142482	167755	200	-40

Highest Raw Score and Percentile Score: -

Session	Total Candidates Appeared	Highest Raw Score	Candidates who scored Equal or Less Than Highest RawScore	Percentile Score	Remarks
Session-1	28012	200	28012	100.0000000 [(28012/28012) *100]	i.e., All the
Session-2	32541	194	32541	100.0000000 [(32541/32541) *100]	highest raw scores would be normalizedto 100
Session-3	41326	188	41326	100.0000000 [(41326/41326) *100]	Percentile Score for their
Session-4	40603	200	40603	100.0000000 [(40603/40603) *100]	respective session.

Lowest Score and Percentile Score: -

Session	Total Candidates Appeared	LowestRaw Score	CandidatesWho Scored Equal or Less Than Highest RawScore	PercentileScore	Remarks
Session-1	28012	-40	1	[(1/28012) *100]	i.e., the Percentile Score of all the lowest raw
Session-2	32541	-36	1	0.0030730 [(1/32541) *1001	scores are different i.e., Percentile Score depends on the total number of
Session-3	41326	-36	1	0.0024198	candidates who have taken the examination
Session-4	40603	-40	1	0.0027027	for their respective session.

Step1: Convert Raw Score into Percentile Score

The percentile score for this candidate is then calculated as:

No. of Candidates appeared from the session Percentile Score = 100 x with raw score EQUAL TO OR LESS than T Score

Total No. of Candidates who appeared in the session

Candidate	Raw Score S1	PercentileScore
A20020720	200	100
A20411664	192	99.969144
A20018569	190	99.831255
A20339879	184	99.732901
A20074407	180	99.432054
A20751862	88	88.654575
A20922992	48	74.137715
A21004667	40	69.290405
A21141123	22	52.135343
A25465232	8	30.675846
A26545946	6	27.584445
A25656543	2	24.886459
A26625216	1	22.351432
A26174451	0	19.997686
A25463225	-1	15.23523
A26598636	-6	11.104361
A26596462	-40	0.053034

Candidate	Raw Score S2	PercentileScore
B20123935	194	100
B20012622	192	99.9990405
B20656224	100	96.9671093
B20410215	42	69.2904047
B20236444	26	67.7672549
B20128586	14	46.3751151
B20001667	4	27.0887703
B20042147	2	23.9100399
B20051256	0	12.225608
B20481968	-2	11.6211621
B20091701	-12	10.4982563
B20549576	-14	10.3947421
B20098269	-30	10.2430506
B20071356	-36	0.053034

Candidate	Raw Score S3	PercentileScore
C20150694	188	100
C20087997	186	99.969144
C20121991	184	99.831255
C20058572	180	99.732901
C20060310	172	99.432054
C20008597	56	78.338974
C20430859	36	69.00182
C20518247	20	52.135343
C20045510	14	38.091932
C20860609	9	30.675846
C20861476	5	27.584445
C20512680	3	24.886459
C20069270	2	22.351432
C20355550	0	12.188701
C20549576	-3	11.23523
C26598636	-22	0.0539983
C26596462	-36	0.053034

Candidate	Raw Score S4	PercentileScore
D20479616	200	100
D20040337	194	99.9990405
D20467385	98	88.6545749
D20398094	44	68.9660903
D20428934	40	49.5097099
D20032939	32	46.3751151
D20690279	30	27.0887703
D20840699	28	23.9100399
D20084751	26	20.8800276
D21237483	24	12.1887008
D21077463	1	11.5349248
D20348188	-2	11.0243302
D25463225	-40	0.053034

Step 2: Pull Back the percentiles to the scale of the marks for each session to get Normalized marks.

Candidate	Percentile	Raw	Raw	Raw	Raw
A20020720 D20122027 C20170C04 D204	Score	Score S1	Score S2	Score S3	Score S4
A20020720=B20123935=C20150694=D204	100	200	194	188	200
79616	00.00004052		102		104
B20012622=D20040337	99.99904053	102	192	106	194
A20411664=C20087997	99.9691438	192	-	186	-
A20220270, C20052572	99.8312554	190	-	184 180	-
A20339879=C20058572	99.7329013	184	-		-
A20074407=C20060310	99.4320538	180	100	172	-
B20656224	96.9671093	-	100	-	-
A20751862=D20467385	88.6545749	88	-	-	98
C20008597	78.3389742	-	-	56	-
A20922992	74.1377149	48	-	-	-
A21004667=B20410215	69.2904047	40	42	-	
C20430859	69.0018201	-	-	36	-
D20398094	68.9660903	-	-	-	44
B20236444	67.7672549	-	26	-	-
A21141123=C20518247	52.1353428	22	-	20	-
D20428934	49.50970986	-	-	-	40
B20128586=D20032939	46.37511514	-	14	-	32
C20045510	38.0919321	-	-	14	-
A25465232=C20860609	30.6758464	8	-	9	-
A26545946=C20861476	27.5844446	6	-	5	-
B20001667=D20690279	27.08877034	-	4	-	30
A25656543=C20512680	24.886459	2	-	3	-
B20042147=D20840699	23.91003991	-	2	-	28
A26625216=C20069270	22.3514324	1	-	2	-
D20084751	20.88002763	-	-	-	26
A26174451	19.9976858	0	-	-	-
A25463225	15.23523	-1	-	-	_
B20051256	12.225608	-	0	-	_
C20355550=D21237483	12.1887008	-	-	0	24
B20481968	11.62116211	-	-2	-	-
D21077463	11.53492478	-	-	-	1
C20549576	11.23523	-	-	-3	-
A26598636	11.1043613	-6	-	-	-
D20348188	11.0243302	-	-	-	-2
B20091701	10.49825625	-	-12	-	-
B20549576	10.39474209	-	-14	-	-
B20098269	10.2430506	-	-30	-	-
C26598636	0.0539983	-	-	-22	-
A26596462=B20071356=C26596462=D254		40	-36	-36	-40



In the remaining part of Step 2, the blank entries in the Raw Score Columnsare filled up.

Candidate	Percentile Score	Raw Score S1	RawScore S2	Raw Score S3	Raw Score S4
A20020720=B20123935=C20150694=	100	200	194	188	200
D20479616					
B20012622=D20040337	99.9990405	199.7512409	192	187.93781	194
A20411664=C20087997	99.9691438	192	171.96504	186	171.96504
A20018569=C20121991	99.8312554	190	167.63275	184	167.63275
A20339879=C20058572	99.7329013	184	164.54257	180	164.54257
A20074407=C20060310	99.4320538	180	155.09028	172	155.09028
B20656224	96.9671093	158.958447	100	158.4442	101.91063
A20751862=D20467385	88.6545749	88	82.580043	112.72997	98
C20008597	78.3389742	56.7810489	60.96241	56	69.707196
A20922992	74.1377149	48	52.158146	47.207694	58.184318
A21004667=B20410215	69.2904047	40	42	36.629757	44.889504
C20430859	69.0018201	39.6972017	38.968549	36	44.097997
D20398094	68.9660903	39.6597121	38.593224	35.966106	44
B20236444	67.7672549	38.4018305	26	34.828858	43.753534
A21141123=C20518247	52.1353428	22	17.231221	20	40.539799
D20428934	49.5097099	20.1081761	15.758363	18.878207	40
B20128586=D20032939	46.3751151	17.8496346	14	17.538962	32
C20045510	38.0919321	11.8814266	9.7051566	14	31.141031
A25465232=C20860609	30.6758464	8	5.8599046	9	30.371981
A26545946=C20861476	27.5844446	6	4.2570079	5	30.051402
B20001667=D20690279	27.0887703	5.2651195	4	4.6325597	30
A25656543=C20512680	24.886459	2	2.6143453	3	28.614345
B20042147=D20840699	23.9100399	1.6148289	2	2.6148289	28
A26625216=C20069270	22.3514324	1	1.7332164	2	26.97122
D20084751	20.8800276	0.374867	1.4813591	1.7104312	26
A26174451	19.9976858	0	1.3303305	1.5367886	25.79696
A25463225	15.23523	-1	0.5151508	0.5995493	24.70105
B20051256	12.225608	-4.6428439	0	0.0072632	24.008493
C20355550=D21237483	12.1887008	-4.6875164	-0.122119	0	24
B20481968	11.6211621	-5.3744647	-2	-1.785703	4.0338503
D21077463	11.5349248	-5.4788463	-2.767984	-2.057041	1
C20549576	11.23523	-5.8415966	-5.436905	-3	-0.760858
A26598636	11.1043613	-6	-6.602352	-3.222382	-1.529777
D20348188	11.0243302	-6.24622	-7.315066	-3.358377	-2
B20091701	10.4982563	-7.8647146	-12	-4.252322	-3.822101
B20549576	10.3947421	-8.1831815	-14	-4.428221	-4.180631
B20098269	10.2430506	-8.6498685	-30	-4.685987	-4.706027
C26598636	0.0539983	-39.9970333	-35.99943	-22	-39.99666
A26596462=B20071356=C26596462=	0.053034	-40	-36	-36	-40
D25463225					



Step 3: Calculation of Normalized Score: Now for each subject there is a score assigned to each percentile value for each session. The Normalized score, Z, corresponding to a percentile value P, is calculated as Z= Average of $(uA, uC, \dots ut) = uA + uB + uC + \dots + ut/t$

Where uA, uC,.....ut denote the raw scores corresponding to the percentile P in each of the different Shifts

Candidate	Percentile Score	Raw ScoreS1	Raw Score S2	Raw Score S3	Raw Score S4	NormalizedMarks
A20020720=B20123935=C20	100	200	194	188	200	195.5
150694=D20479616						
B20012622=D20040337	99.999041	199.7512409	192	187.9378	194	193.4223
A20411664=C20087997	99.969144	192	171.965	186	171.965	180.4825
A20018569=C20121991	99.831255	190	167.6327	184	167.6327	177.3164
A20339879=C20058572	99.732901	184	164.5426	180	164.5426	173.2713
A20074407=C20060310	99.432054	180	155.0903	172	155.0903	165.5451
B20656224	96.967109	158.958447	100	158.4442	101.9106	129.8283
A20751862=D20467385	88.654575	88	82.58004	112.73	98	95.3275
C20008597	78.338974	56.7810489	60.96241	56	69.7072	60.86266
A20922992	74.137715	48	52.15815	47.20769	58.18432	51.38754
A21004667=B20410215	69.290405	40	42	36.62976	44.8895	40.87982
C20430859	69.00182	39.6972017	38.96855	36	44.098	39.69094
D20398094	68.96609	39.6597121	38.59322	35.96611	44	39.55476
B20236444	67.767255	38.4018305	26	34.82886	43.75353	35.74606
A21141123=C20518247	52.135343	22	17.23122	20	40.5398	24.94276
D20428934	49.50971	20.1081761	15.75836	18.87821	40	23.68619
B20128586=D20032939	46.375115	17.8496346	14	17.53896	32	20.34715
C20045510	38.091932	11.8814266	9.705157	14	31.14103	16.6819
A25465232=C20860609	30.675846	8	5.859905	9	30.37198	13.30797
A26545946=C20861476	27.584445	6	4.257008	5	30.0514	11.3271
B20001667=D20690279	27.08877	5.2651195	4	4.63256	30	10.97442
A25656543=C20512680	24.886459	2	2.614345	3	28.61435	9.057173
B20042147=D20840699	23.91004	1.6148289	2	2.614829	28	8.557414
A26625216=C20069270	22.351432	1	1.733216	2	26.97122	7.926109
D20084751	20.880028	0.374867	1.481359	1.710431	26	7.391664
A26174451	19.997686	0	1.330331	1.536789	25.79696	7.16602
A25463225	15.23523	-1	0.515151	0.599549	24.70105	6.203938
B20051256	12.225608	-4.6428439		0.007263		4.843228
C20355550=D21237483	12.188701	-4.6875164		0	24	4.797591
B20481968	11.621162	-5.3744647	-2		4.03385	-1.28158
D21077463	11.534925	-5.4788463	-2.76798	-2.05704	1	-2.32597
C20549576	11.23523	-5.8415966	-5.43691	-3	-0.76086	-3.75984
A26598636	11.104361	-6	-6.60235	-3.22238	-1.52978	-4.33863
D20348188	11.02433	-6.24622	-7.31507	-3.35838	-2	-4.72992
B20091701	10.498256	-7.8647146	-12	-4.25232	-3.8221	-6.98478
B20549576	10.394742	-8.1831815	-14	-4.42822	-4.18063	-7.69801
B20098269	10.243051	-8.6498685	-30	-4.68599	-4.70603	-12.0105
	0.0539983	-39.9970333	-35.9994	-22	-39.9967	-34.4983
A26596462=B20071356=C26	0.053034	-40	-36	-36	-40	-38
596462=D25463225						



The above method is based on the work: "Normalization of marks in multi-session examinations", Abhay G. Bhatt et al, CURRENT SCIENCE, Vol. 118, No. 1, 10 January 2020

Note: The NTA is planning to do the UGC – NET December 2024 examination in a single shift for each language/subject/General Test, so that the need for Normalization will not exist. However, under unavoidable circumstances, if any subject is conducted in multi-shifts, then normalization will be done. The performance of every candidate will be evaluated using the equi-percentile method wherein normalized marks of each candidate will be calculated using the percentiles of each group of students in a given shift across multiple days for the same subject.

Appendix-X

Gazette Notification for PwD Candidate

THE SCHEDULE

[See clause (zc) of section 2]

SPECIFIED DISABILITY

Physical disability.—

- A. Locomotor disability (a person's inability to execute distinctive activities associated with movement of self and objects resulting from affliction of musculoskeletal or nervous system or both), including—
 - (a) "leprosy cured person" means a person who has been cured of leprosy but is suffering from—
 - (i) loss of sensation in hands or feet as well as loss of sensation and paresis in the eye and eye-lid but with no manifest deformity;
 - (ii) manifest deformity and paresis but having sufficient mobility in their hands and feet to enable them to engage in normal economic activity;
 - (iii) extreme physical deformity as well as advanced age which prevents him/her from undertaking any gainful occupation, and the expression "leprosy cured" shall construed accordingly;
 - (b) "cerebral palsy" means a Group of non-progressive neurological condition affecting body movements and muscle coordination, caused by damage to one or more specific areas of the brain, usually occurring before, during or shortly after birth;
 - (c) "dwarfism" means a medical or genetic condition resulting in an adult height of 4 feet 10 inches (147 centimeters) or less;
 - (d) "muscular dystrophy" means a group of hereditary genetic muscle disease that weakens the muscles that move the human body and persons with multiple dystrophy have incorrect and missing information in their genes, which prevents them from making the proteins they need for healthy muscles. It is characterised by progressive skeletal muscle weakness, defects in muscle proteins, and the death of muscle cells and tissue;
 - (e) "acid attack victims" means a person disfigured due to violent assaults by throwing of acid or similar corrosive substance.

B. Visual impairment-

- (a) "blindness" means a condition where a person has any of the following conditions, after best correction—
 - (i) total absence of sight; or
 - (ii) visual acuity less than 3/60 or less than 10/200 (Snellen) in the better eye with best possible correction; or
 - (iii) limitation of the field of vision subtending an angle of less than 10 degree.
- (b) "low-vision" means a condition where a person has any of the following conditons, namely:—
 - (i) visual acuity not exceeding 6/18 or less than 20/60 upto 3/60 or upto 10/200 (Snellen) in the better eye with best possible corrections; or

THE GAZETTE OF INDIA EXTRAORDINARY

[PART II-

(ii) limitation of the field of vision subtending an angle of less than 40 degree up to 10 degree.

C. Hearing impairment—

- (a) "deaf" means persons having 70 DB hearing loss in speech frequencies in both ears:
- (b) "hard of hearing" means person having 60 DB to 70 DB hearing loss in speech frequencies in both ears;
- D. "speech and language disability" means a permanent disability arising out of conditions such as laryngectomy or aphasia affecting one or more components of speech and language due to organic or neurological causes.
- Intellectual disability, a condition characterised by significant limitation both in intellectual functioning (rasoning, learning, problem solving) and in adaptive behaviour which covers a range of every day, social and practical skills, including—
 - (a) "specific learning disabilities" means a heterogeneous group of conditions wherein there is a deficit in processing language, spoken or written, that may manifest itself as a difficulty to comprehend, speak, read, write, spell, or to do mathematical calculations and includes such conditions as perceptual disabilities, dyslexia, dysgraphia, dyscalculia, dyspraxia and developmental aphasia;
 - (b) "autism spectrum disorder" means a neuro-developmental condition typically appearing in the first three years of life that significantly affects a person's ability to communicate, understand relationships and relate to others, and is frequently associated with unusal or stereotypical rituals or behaviours.

Mental behaviour,—

"mental illness" means a substantial disorder of thinking, mood, perception, orientation or memory that grossly impairs judgment, behaviour, capacity to recognise reality or ability to meet the ordinary demands of life, but does not include retardation which is a condition of arrested or incomplete development of mind of a person, specially characterised by subnormality of intelligence.

4. Disability caused due to-

- (a) chronic neurological conditions, such as-
- (i) "multiple sclerosis" means an inflammatory, nervous system disease in which the myelin sheaths around the axons of nerve cells of the brain and spinal cord are damaged, leading to demyelination and affecting the ability of nerve cells in the brain and spinal cord to communicate with each other;
- (ii) "parkinson's disease" means a progressive disease of the nervous system marked by tremor, muscular rigidity, and slow, imprecise movement, chiefly affecting middle-aged and elderly people associated with degeneration of the basal ganglia of the brain and a deficiency of the neurotransmitter dopamine.

(b) Blood disorder-

- (i) "haemophilia" means an inheritable disease, usually affecting only male but transmitted by women to their male children, characterised by loss or impairment of the normal clotting ability of blood so that a minor would may result in fatal bleeding;
- (ii) "thalassemia" means a group of inherited disorders characterised by reduced or absent amounts of haemoglobin.
- (iii) "sickle cell disease" means a hemolytic disorder characterised by chronic anemia, painful events, and various complications due to associated

Sec. 1] THE GAZETTE OF INDIA EXTRAORDINARY

35

tissue and organ damage; "hemolytic" refers to the destruction of the cell membrane of red blood cells resulting in the release of hemoglobin.

5. Multiple Disabilities (more than one of the above specified disabilities) including deaf blindness which means a condition in which a person may have combination of hearing and visual impairments causing severe communication, developmental, and educational problems.

6. Any other category as may be notified by the Central Government.

DR. G. NARAYANA RAJU, Secretary to the Govt. of India.

UPLOADED BY THE GENERAL MANAGER, GOVERNMENT OF INDIA PRESS, MINTO ROAD, NEW DELHI-110002
AND PUBLISHED BY THE CONTROLLER OF PUBLICATIONS, DELHI-110054.

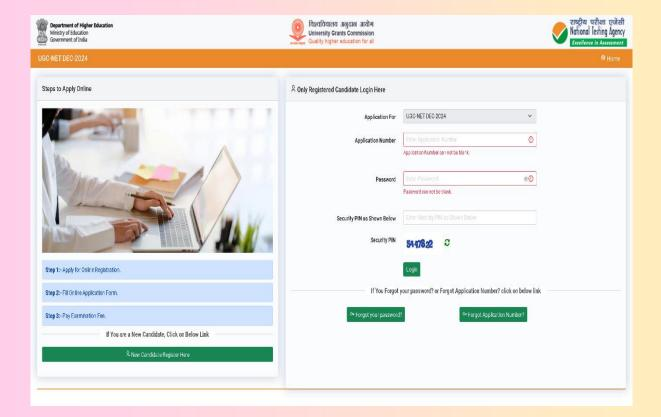
GMGIPMRND-4011GI(S3)-28-12-2016.

MANOJ Digitally signed to MANOJ KUMAR Date: 2016.12.28 22:22:17 +05'30'



Appendix - XI

Registration Form Replica









HIGO NET DEC 2027

UGC-NET DEC-2024

Instructions and Procedure for online submission of Application Form

Download Information Bulletin &

- 1. Please download and read carefully the Information Bulletin and instructions/procedure given therein and below, before you start filling the Application Form online
- 2. You can apply for UGC-NET DEC-2024 ONLINE only through the official website of UGC-NET DEC-2024 (https://ugcnet.nta.ac.in.).
- 3. Examination Fee

Fee Payable for UGC-NET DEC-2024				
General/Unreserved	Rs. 1150/-			
Gen-EWS*/ OBC-NCL**	Rs. 600/-			
Scheduled Caste (SC) / Scheduled Tribes (ST) / Person with Disability (PwD)	Rs. 325/-			
Third gender	Rs. 325/-			

4. Application Procedure: Steps to be followed to apply online. Candidates must read carefully the Instructions (including how to fill up the Application Form online) given in the Information Bulletin available on the NTA Website. Candidates not complying with the Instructions shall be summarily disqualified.

Step 1: Register for the Online Application Form and note down the system-generated Application Number. The candidate should supply the required details while Registration filling the Online Application Form and is also required to create PASSWRD and choose Security Question and enter in Sylver Answer. After successful Form: submission of the personal details, an Application number will be generated and it will be used to complete the remaining Steps of the Application Form and will also be required for all future reference/correspondence. This application number will also be used/referred for both Sessions of UGC-NET DEC-2024. For subsequent logins, the candidate will be able to login directly with the respective system generated Application Number and created Password

Step 2: The Candidates can login with the system-generated Application Number and pre-created Passward for completing the Application Form including filling up Application of personal details, applying for the Paper, choosing the Examination Cities, providing the details of Educational Qualifications, and uploading the images Form: and documents (if any).

Upload Scanned Images of Candidate's Photograph, Signature

- I. The recent photograph should be either in colour or black & white with 80% face (without mask) visible including ears against a white background
- II. Scanned photograph and signature should be in JPG format (clearly legible).
- III. The size of the scanned photograph should be between 10 kb to 200 kb (clearly legible).
- IV. The size of the scanned signature should be between 4 kb to 30 kb (clearly legible)

Note: The Candidate has to upload only his/her own photograph, signature, and certificate(s) as mentioned above (and not of anybody else) in a correct/proper manner, as the facility for correction will not be given in the future. In case, it is found at any time in the future that the Candidate has used/uploaded the photograph, signature, and certificate(s) of someone else in his/her Application Form/Admit Card, or he/she has tempered his/her Admit Card/Result/Scorecard, these acts of the candidate shall be treated as Unfair Means (UFM) Practices and he/she shall be proceeded with the actions as contemplated under the provisions of the information Bulletin relating to Unfair Means Practices.

Please check your photograph and signature before submission of the Application Form. In case the photograph or signature is blurred or not visible to identify the identity of the candidate then, the application will be rejected and no option for correction or revision will be permitted.

Step 3: Fee Payment: After completing Step 1 and Step 2, the candidates have to pay the requisite examination fee. The fee can be submitted only online through Net Banking, Credit Card, Debit Card, UPI, or Paytm Services. Processing charges and GST as applicable are chargeable to the candidate (in addition to the examination fee) by the concerned Bank/Payment Gateway Integrator.

The Confirmation Page of the online Application Form will be generated only after successful payment by the Candidate. In case the Confirmation Page is not generated after payment of fee, then the candidate may have to approach the concerned Bank/Payment Gateway (in the helpine number and e-mail given in the Information Builetin) for ensuring the successful payment or for obtaining the refund of duplicate / multiple payments.

5. Important Instruction about PASSWORD

- I. During online form filling, the candidate will be required to choose PASSWORD and Security Question and its Answer. The candidate is advised to record/remember their password for all future logins.
- II. For subsequent logins, the candidate will be able to login directly with their respective system-generated Application Number and the chosen Password.
- III. The candidate is advised not to disclose or share their password with anybody. NTA will not be responsible for the violation or misuse of the password of a candidate.
- IV. Candidates can change his/her passwords after login if desired.
- V. Candidates should remember to logout at the end of their session so that the particulars of the candidate cannot be tampered with or modified by unauthorized persons.


The Password must be as per the following Password policy.

- I. Password must be 8 to 13 characters long.
- II. Password must have at least one Upper case alphabe
- III. Password must have at least one Lower case alphabet.
- IV. Password must have at least one numeric value.
- V. Password must have at least one special character eg.!@#\$%^&*-.
- 6. How to reset your Password : The following options are available to reset Password
 - I. Using Security Question and its Answer you have chosen during Form filling
 - III. Using a verification code sent via text message (SMS) to your Registered Mobile No.
 III. Using a reset link sent via Email to your Registered Email address.
- 7. The Application Number printed on the computer-generated Confirmation Page must be mentioned in all such correspondences. It is therefore essential to note down the application number printed on the Confirmation Page.
- 1 have downloaded the Information Bulletin of UGC-NET DEC-2024, read and understood all the Instructions therein as well as those mentioned above, and will fill up the online Application Form for the UGC-NET DEC-2024 Cycles accordingly

©Click here to Procee



3456TRR445555



कृपणा ध्यान दें कि अगले पृष्ठ सर् गैर-आवार विकारन के माध्यम से प्रमाणिकरण के लिए (एरीक्ष केंद्र एर प्रमाणीकरण) पूरा करने के लिए, अगको गरीक्ष केंद्र गुरुवने के। प्रध्न पहले जुंबने की आव्यवक्ता होगी।
Please rore that for authernication through Non-Aadhaar options at next page (Authentication at the Exam Centre), you will need to reach Exam Centre I hour earlier to get the authentication completed.



artment of Higher Education stry of Education emment of India		বিওপাবিদ্যালয় এন্ত্ৰপুচল আবীন্দ্ৰ University Grants Commission Quality higher education for all	राष्ट्रीय पर National Te Excellence l
F DEC-2024			
न्द्रि (पह बान विवरण) Identification Details			
	Passport Number:	8456THR446555	
☐ Personal Details			
	Candidate's Name*		~]
r.	ather's Name/Guardian's Name*	-BCJ	~
М	other's Name/Guardian's Name*		~
	Date of Birth*	[15	~ ∼]
	Email Address*	-	~]
	Confirm Email Address*	-	~
	Gender*	MALE	✓ ~
	Mobile Number*	[√]
	Confirm Mobile Number*		~
	Alternate Mobile Number		
	Nationality*	INDIAN	✓ ~]
	Identity Type*	ANY OTHER VALID GOVT IDENTITY WITH PHOTOGRAPH (EXCEPT AADHAAR NJMBER)	✓ ~]
	Identification Number*	HGHGR/R/R/R/R	~
「₹ Present Address			
	Premises No./Name*	PPP	~]
	Locality	PP	~
	Sub-Locality(Optional)	PF	~
	Gountry*	INDIA	~ ∨]
	State/UT*	ASSAM	✓ ~]
	Dietrict*	Baxea	✓ ~
	Pin Code*	252625	~
✓ Permanent Address			
Game as present address			
	Premises No./Name*		~]
	Locality.		~
	Sub-Local Ry(Optional)		~
	Country*	INDIA	✓ ~
	State/UT*	ASSAM	▽ ~]
	District*	HE 4NO	~ ~]
	Pin Code*	292625	~
Choose Password Choose Password			
	Password@*		***
	Confirm Password*		**
	Security Question*	WHATE YOUR DIRTH CITY?	✓ ~
	Security Answer ⁴	000	~]
☑ Security Pin			
Ent	or Security Pin(Case Sensitive)*	910321 2 910821	~
		© tobmit	

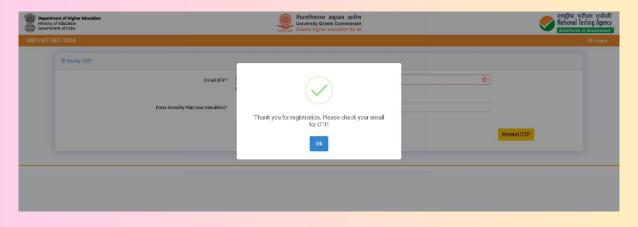


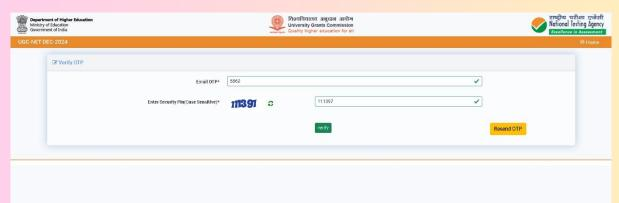


राष्ट्रीय परीक्षा एजेंसी National Testing Agency

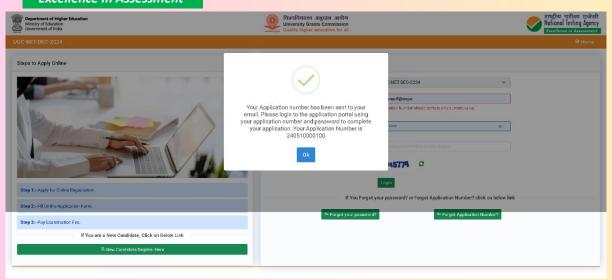


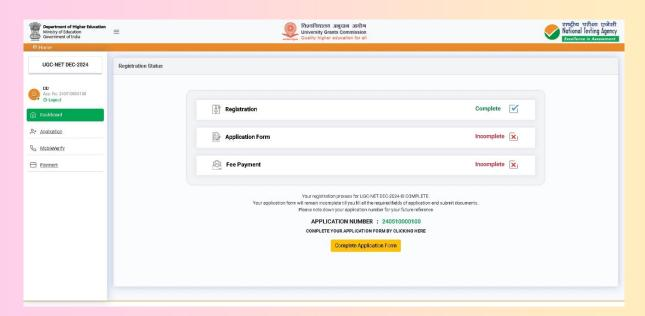




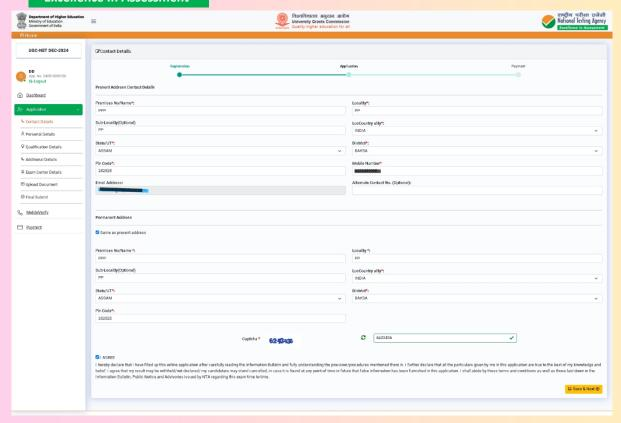


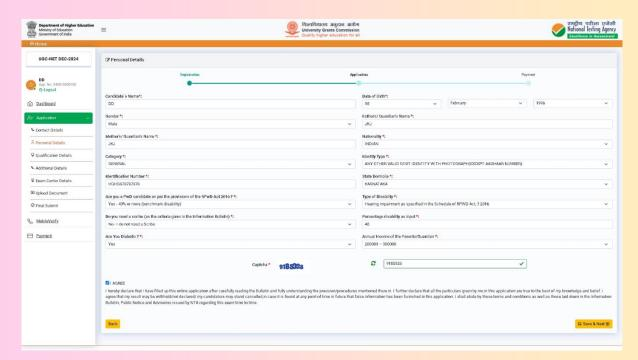




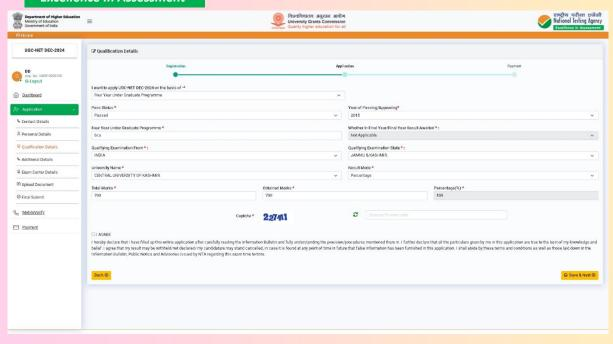


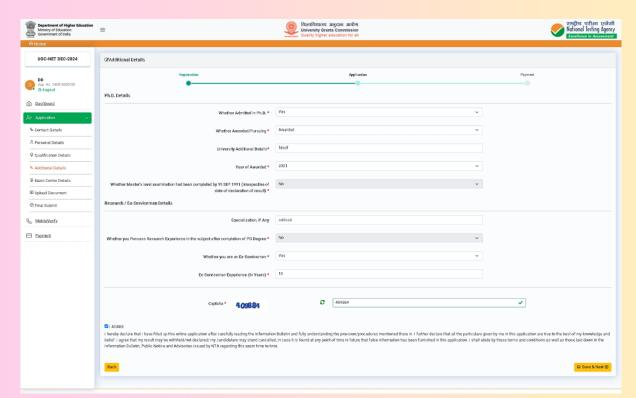




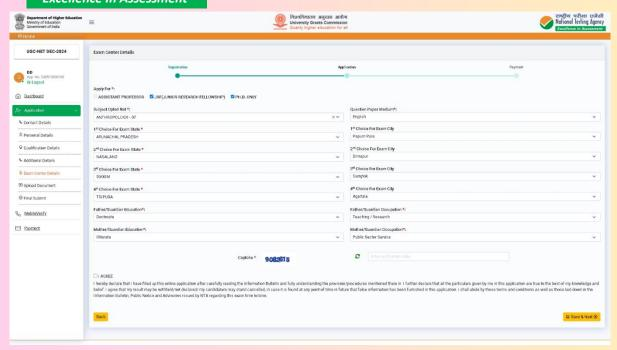


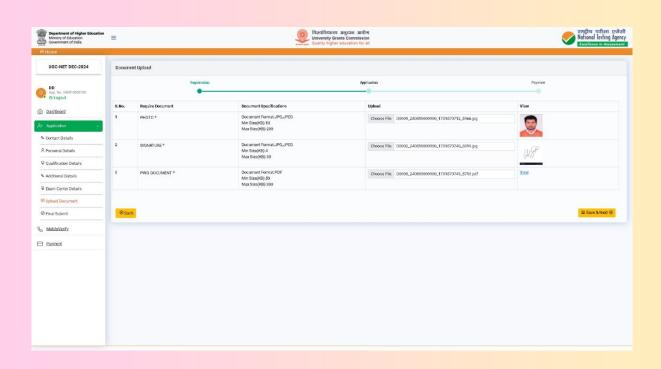




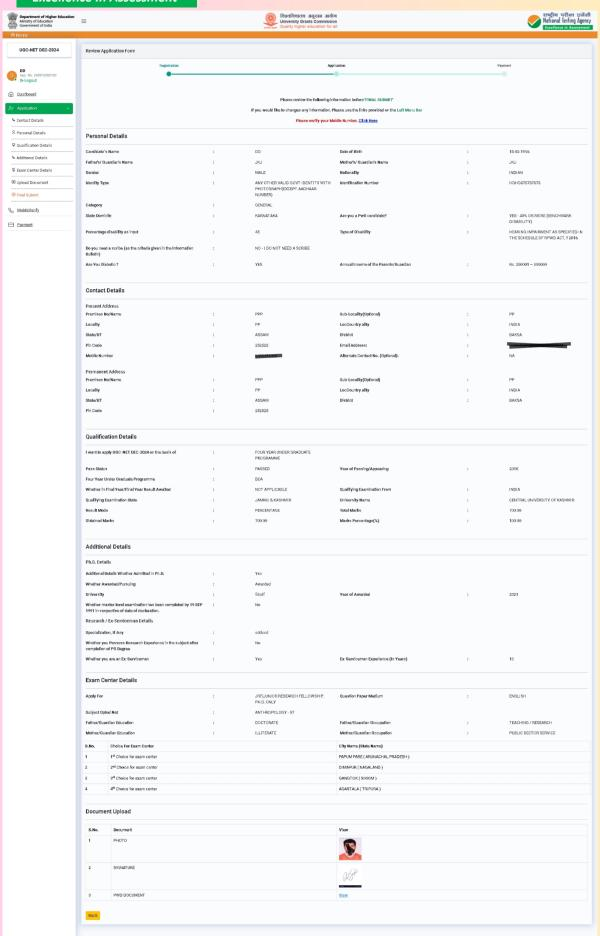




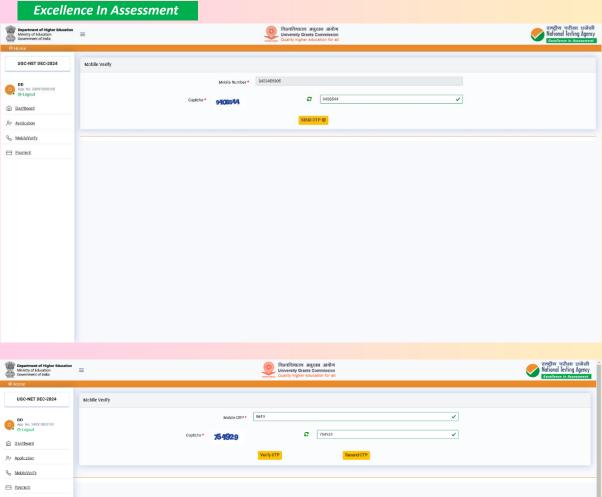




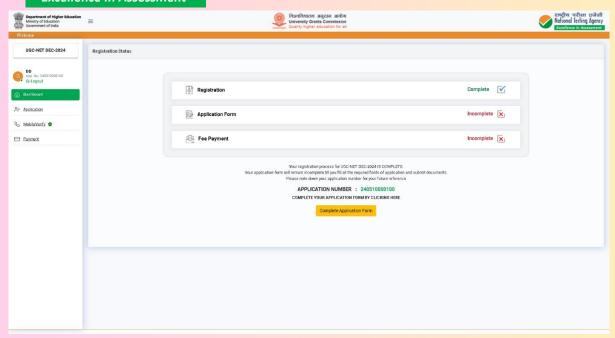




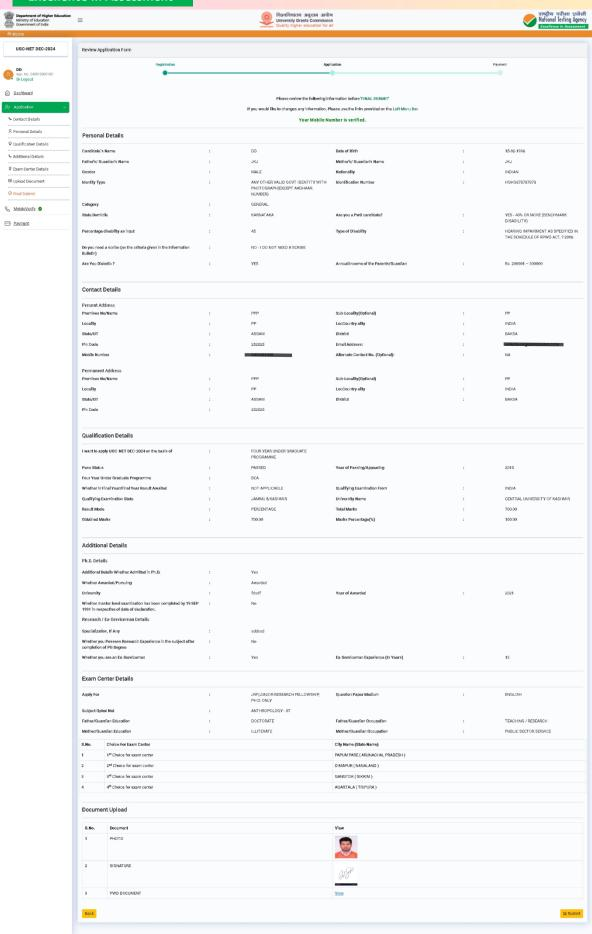




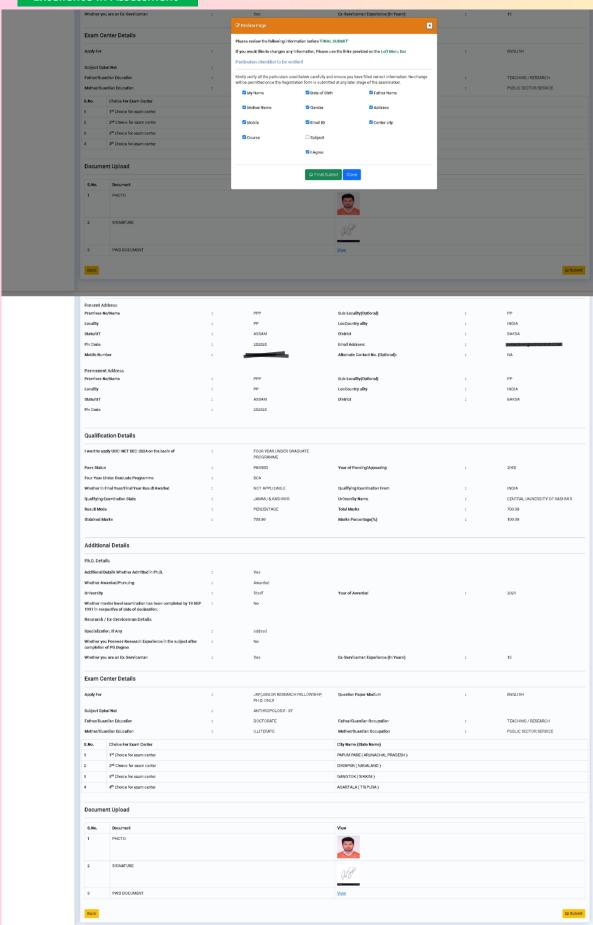




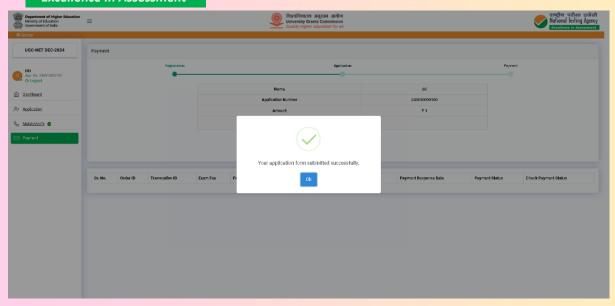


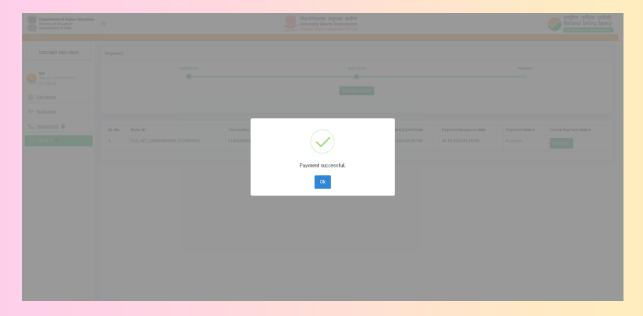




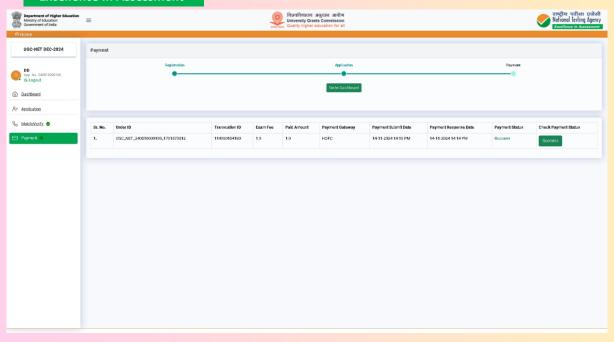














राष्ट्रीय परीक्षा एजेंसी **National Testing Agency**

Excellence in Assessment

Address for Correspondence First Floor, NSIC -MDBP Building, Okhla Industrial Estate, New Delhi – 110020

Help Line:

For Technical support, contact following during working days between 10.00 a.m. to 5.00 p.m



011-40759000



WWW.NTA.AC.IN



UGCNET.NTA.AC.IN

